# INTERNATIONAL FINANCIAL REPORT 2021



# CONTENTS

#### 2 MSF PROGRAMMES AROUND THE WORLD

- **4** ACTIVITIES AND ORGANISATION
- 5 FOREWORD
- 6 YEAR IN REVIEW
- 8 TREASURER'S REPORT
- 9 AUDITORS' REPORT

#### **COMBINED FINANCIAL STATEMENTS**

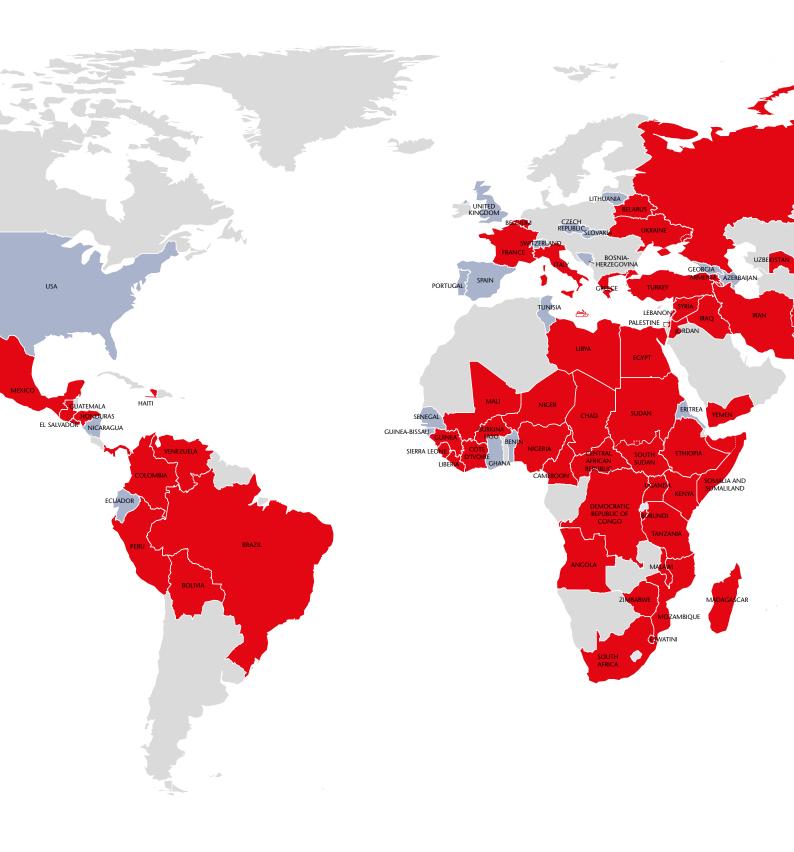
- **11** Statement of Financial Activities
- **12** Statement of Financial Position
- **13** Statement of Changes in Funds
- **15** Statement of Cash Flows

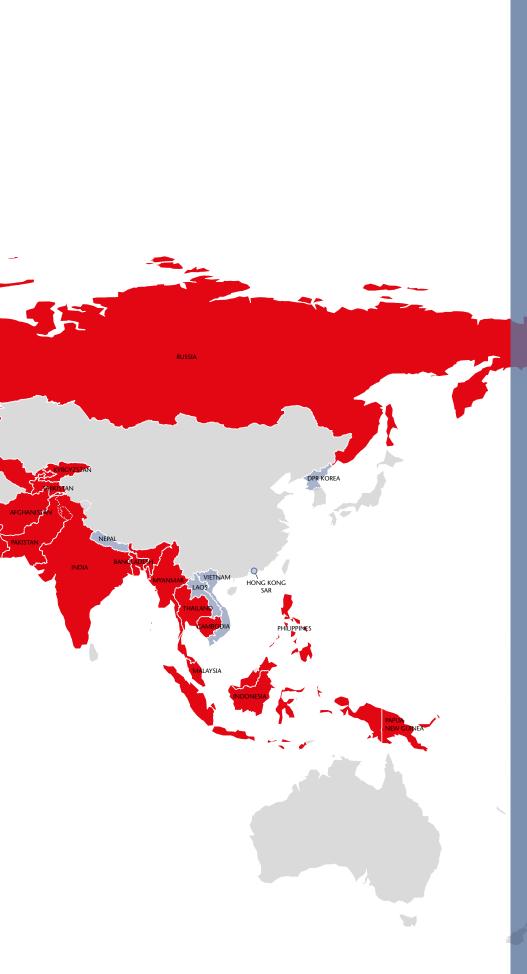
#### NOTES TO THE FINANCIAL STATEMENTS

- **17** Basis of Reporting
- **20** Notes to the Statement of Financial Activities
- 26 Notes to the Statement of Financial Position
- **31** Ratios and Sectorial Information
- 34 Other Information

#### **37** FINANCES BY COUNTRY

# **MSF PROGRAMMES AROUND THE WORLD**





Countries/regions in blue have a total expenditure of less than €500,000 and are included in 'other countries/regions'.

38	AFGHANISTAN	57	LIBYA
38	ANGOLA	57	MADAGASCAR
39	ARMENIA	58	MALAWI
39	BALKANS	58	MALAYSIA
40	BANGLADESH	59	MALI
40	BELARUS	59	MEXICO
41	BELGIUM	60	MOZAMBIQUE
41	BOLIVIA	60	MYANMAR
42	BRAZIL	61	NIGER
42	BURKINA FASO	61	NIGERIA
43	BURUNDI	62	PAKISTAN
43	CAMBODIA	62	PALESTINE
44	CAMEROON	63	PAPUA NEW
44	CENTRAL		GUINEA
	AFRICAN REPUBLIC	63	PERU
45	CHAD	64	PHILIPPINES
45	COLOMBIA	64	RUSSIA
46	CÔTE D'IVOIRE	65	SEARCH
46	DEMOCRATIC		AND RESCUE
	REPUBLIC OF CONGO	65	
47	EGYPT		SIERRA LEONE
47	EL SALVADOR	66	SOMALIA AND
47	ESWATINI	66	SOUTH AFRICA
40 48	ETHIOPIA	67	SOUTH SUDAN
49	FRANCE	67	SUDAN
49	GREECE	68	SYRIA
49 50	GUATEMALA	68	TAJIKISTAN
50 50	GUINEA	69	TANZANIA
50 51	HAITI	69	THAILAND
51	HONDURAS	70	TURKEY
52	INDIA		
52 52	INDONESIA	70	UGANDA
		71	UKRAINE
53	IRAN	71	UZBEKISTAN
53	IRAQ	72	VENEZUELA
54		72	YEMEN
54	JORDAN	73	ZIMBABWE
55	KENYA	73	
55	KYRGYZSTAN		COUNTRIES/ REGIONS AND
56			
56	LIBERIA		ACTIVITIES

# ACTIVITIES AND ORGANISATION

For the year ended 31 December 2021

Médecins Sans Frontières (MSF) is an international, independent, medical humanitarian organisation. We deliver emergency aid to people affected by armed conflict, epidemics, natural disasters and exclusion from healthcare.

This report is presented along with the financial statements of the organisation for the year ended 31 December 2021. These financial statements are a means of transparency and accountability, illustrating the financial situation of the movement as a whole. They have been prepared in accordance with the accounting policies of Swiss GAAP FER/RPC, which are set out in Note 1.1. to the Financial Statements.

#### **OBJECTIVES AND POLICIES**

MSF offers humanitarian assistance to people based on need and irrespective of race, religion, gender or political affiliation. We work to save lives, alleviate suffering and restore dignity. Our actions are guided by medical ethics and the principles of neutrality and impartiality.

In order to be able to access and assist people in need, our operational policies must be scrupulously independent of governments, as well as religious and economic powers. We conduct our own assessments, manage our projects directly and monitor the impact of our assistance. We do not accept funds from governments or other parties who are directly involved in the conflicts to which MSF is responding. We rely on the generosity of private individuals for the majority of our funding.

In 2020, health professionals, logistics specialists and administrative staff of all nationalities carried out 6,027 assignments, to work with more than 37,750 locally hired staff\* working in medical programmes in over 85 countries.

MSF is constantly seeking to improve the quality, relevance and extent of its assistance. The Access Campaign supports our field programmes by pushing for improved access to existing medicines, diagnostics and vaccines, and the development of better, more appropriate medicines. MSF also funds research into the development of drugs for neglected diseases.

#### **ORGANISATIONAL STRUCTURE**

MSF is a non-profit, self-governed organisation. Founded in Paris, France in 1971, MSF today is a worldwide movement of associations, with offices all over the world. Specialised organisations – called satellites – are in charge of specific activities such as humanitarian relief supplies, epidemiological and medical research studies, and research on humanitarian and social action.

In 2011, MSF's international governance structure was reformed. MSF International was registered in Switzerland and in December 2011 the first annual MSF International General Assembly (IGA) was held. In subsequent years, the IGA would be held in June. The IGA comprises two representatives of each MSF association, two representatives elected by the individual members of MSF International, and the International President. The IGA is the highest authority of MSF International and is responsible for safeguarding MSF's medical humanitarian mission, and providing strategic orientation to all MSF entities.

The International Board acts on behalf of, and is accountable to, the IGA. It is made up of representatives of MSF's operational directorates as well as a group elected by the IGA, and is chaired by the International President. The International Board prepares and presents the international combined Financial Statements to the IGA for approval.

\*full time equivalent

#### ALL THOSE WORKING WITH MSF AGREE TO ABIDE BY THE PRINCIPLES OF THE CHARTER OF MSF AS FOLLOWS:

### **THE CHARTER OF MÉDECINS SANS FRONTIÈRES**

Médecins Sans Frontières is a private international association. The association is made up mainly of doctors and health sector workers and is also open to all other professions that might help in achieving its aims. All of its members agree to honour the following principles:

Médecins Sans Frontières provides assistance to populations in distress, to victims of natural or man-made disasters and to victims of armed conflict. They do so irrespective of race, religion, creed or political convictions.

Médecins Sans Frontières observes neutrality and impartiality in the name of universal medical ethics and the right to humanitarian assistance and claims full and unhindered freedom in the exercise of its functions. Members undertake to respect their professional code of ethics and to maintain complete independence from all political, economic or religious powers.

As volunteers, members understand the risks and dangers of the missions they carry out and make no claim for themselves or their assigns for any form of compensation other than that which the association might be able to afford them.

# FOREWORD

Since the creation of Médecins Sans Frontières (MSF) 50 years ago, our goal has been to alleviate people's suffering and to provide medical care to those who need it most. 2021 was no exception. Despite the many challenges presented by the COVID-19 pandemic, our teams carried out their work across more than 70 countries, in some of the hardest-to-reach regions of the world.

While COVID-19 absorbed the attention and resources of many highincome countries, its direct and indirect effects were felt in places where the health systems were already weak. We used our expertise in tackling disease epidemics to support countries struggling to deal with COVID-19, as well as other ongoing health crises.

The pandemic also highlighted the outrageous inequity over access to lifesaving vaccines. While high-income countries took strides towards combating the virus by buying up billions of doses and rolling out mass vaccination campaigns, a fraction of these vaccines went to low-income countries, leaving many people unprotected, including frontline health workers, the elderly and the clinically vulnerable. In the face of this unacceptable situation, MSF campaigned throughout the year for vaccine equity and an end to patents and monopolies on COVID-19 vaccines, treatments, tests and tools.

At the same time, our teams responded to outbreaks of other diseases, responded to natural disasters, carried out surgery in conflict zones, treated children for malnutrition, helped women give birth safely, and provided medical care and humanitarian aid to people fleeing violence, insecurity and hardship.

Our teams in several places around the world experienced incidents in which their safety was threatened or harmed while trying to deliver much-needed medical and humanitarian aid. In June last year, MSF was hit by tragedy when three of our colleagues were brutally murdered in Ethiopia. María Hernández, Tedros Gebremariam Gebremichael and Yohannes Halefom Reda were travelling through the Tigray region, in the country's north, to help people injured in intense fighting when their clearly marked MSF vehicle was stopped by assailants. Their bodies were found the following day. A year on from their deaths, the full circumstances have remained unclear. We continue to seek answers. During 2021, the climate emergency became ever more destructive: floods in South Sudan forced nearly one million people from their homes; changing weather patterns in Niger devastated crop production and caused malaria to spike; while typhoons and hurricanes battered towns and villages from Haiti to the Philippines.

From our work around the world, we know that the climate crisis hits the poorest and most vulnerable people hardest. We also know that we have to play our part in addressing this crisis. Following on from the Environmental Pact that we made and committed to in 2020, we have pledged to reduce our carbon footprint by 50 per cent by 2030.

Over the past year, we have continued to reflect on issues around diversity, inclusion and the management of abuse and inappropriate behaviour within MSF. In 2020 we launched a plan to tackle institutional racism and discrimination within MSF. Earlier this year we released a progress report identifying areas where we have made headway and those where we still need to improve. There has been progress in the right direction, but we still need to take stronger measures to ensure that every single report of abuse or prejudice experienced by members of staff or patients is investigated and the perpetrators held to account.

As we strive to become the MSF we want to be, we must continue to reflect, to be self-critical, to acknowledge our mistakes and to try to do better. We will never decide we have done enough, or we are good enough. We are as ambitious as ever – maybe more so – for what we want to do next.

Although much has changed since MSF was founded 50 years ago, our core commitments remain the same: to stand in solidarity with those most in need by alleviating their suffering and by speaking out about what we witness. This will not stop.

Christopher Lockyear Secretary General, MSF International



Dr Christos Christou International President, MSF



# **YEAR IN REVIEW**

By Ahmed Abd-elrahman, Dr Marc Biot, Akke Boere, William Hennequin, Dr Sal Ha Issoufou, Christine Jamet, Teresa Sancristoval MSF Directors of Operations

Half a century since a handful of volunteers from Médecins Sans Frontières (MSF) took our first steps in 1971 in providing humanitarian medical assistance, over 63,000 people continued this work in 2021, providing care to people across more than 70 countries.

#### TRAUMA AND TRAGEDY IN TIGRAY, ETHIOPIA

Few places in 2021 needed the presence of lifesaving medical workers more than Ethiopia. The ongoing conflict in the country's northern Tigray region has resulted in widespread devastation – hundreds of thousands of people have been displaced and are living in terrible conditions, cut off from food, water and medical assistance. In March, we reported that barely one in seven medical facilities in the region we had visited over a three-month period were fully functioning, either due to a lack of staff and supplies or because they had been systematically attacked and looted.

Our teams in Tigray, sadly, have not been spared the violence. In June, our driver Tedros Gebremariam Gebremichael, our assistant coordinator Yohannes Halefom Reda, and our emergency coordinator María Hernández, were brutally murdered. Even today we do not know with certainty by whom or why; we are continuing to work to find the answers for their families. We miss them and mourn their loss.

Between the violence, access constraints and administrative issues, Tigray has proven to be a hostile environment for humanitarian groups to work in. From August, only one MSF team was able to operate in Tigray, and from late November, none at all. This was due to a combination of our decision to withdraw in the wake of our colleagues' murders and the impossibility to supply and support our teams on the ground. In late July, the Dutch section of MSF was ordered by the authorities to suspend activities in Ethiopia for three months. Deliberately orchestrated media attacks on NGOs in general, and on MSF in particular, combined with the lack of answers on the murder of our colleagues, made our activities in Ethiopia particularly difficult to uphold. During that period, we were only able to continue working in one region in the country and with Ethiopian refugees in neighbouring Sudan.

#### **RESPONDING TO THE NEEDS OF PEOPLE CAUGHT UP IN POLITICAL TURMOIL**

A military takeover of the government in Myanmar in February complicated our operations, as we were unable to send in people to run our activities, money to pay staff, or supplies. These challenges had a massive impact on our teams and our ability to deliver care to people in need.

Following the withdrawal of coalition forces from Afghanistan earlier in the year, the Islamic Emirate of Afghanistan (also known as the Taliban) entered Kabul in August, in the last stage of a rapid retake of power in the country, as the government collapsed. MSF teams stayed in place throughout the takeover and we have since continued to provide care. This assistance is needed more than ever to address the huge medical needs, as international donors have withdrawn funding and the country is no longer able to access frozen funds and assets. This dire situation was compounded in the second half of the year, when drought and a deepening economic crisis led to an increase in the numbers of malnourished children arriving at our projects.

#### A GLOBAL PANDEMIC ENTERS ITS SECOND YEAR

As the COVID-19 pandemic continued into a second year, our teams scaled up activities to respond to particularly severe outbreaks in Syria, Yemen, Peru, India, Brazil and South Africa, and Venezuela, among others. As well as assisting with infection prevention and control, we supported patient care. We also donated and managed supplies of oxygen, essential in the treatment of severely sick patients, of which many places experienced critically low supplies, to hospitals in countries such as Yemen and Lesotho.

With the arrival of COVID-19 vaccines, our teams slowly started working on vaccination campaigns in several countries, including Lebanon, Tunisia and Eswatini. MSF's Access Campaign highlighted the need for equitable distribution of vaccines and for an intellectual property (IP) waiver that would facilitate greater, and more rapid, production of vaccines. However, getting shots into people's arms was often a challenge and IP and supply issues were not the only reasons this was difficult: our teams faced implementation costs, vaccine hesitancy, staff resistance, and widespread misinformation or disinformation. Some countries also had more pressing health issues to address and consequently did not consider vaccinating against COVID-19 a priority. We implemented measures to combat these challenges, including digital and on-the-ground health promotion campaigns.

# ASSISTING MIGRANTS ON THEIR DANGEROUS JOURNEYS

In 2021, MSF teams witnessed a sharp rise in the number of people travelling through the Darién Gap, a remote, roadless swath of jungle on the border between Colombia and Panama that is South America's only northbound land route. As well as the jungle's natural dangers, such as land slips and rising river waters, migrants often fall prey to criminal gangs and people traffickers, and are robbed, beaten, raped or even killed. We provided treatment for people emerging from the Panama side of the jungle, who are mainly from Cuba or Haiti, although our teams have seen people from West Africa. Regardless of origin, everyone passing through the Gap is heading north, where they still face the dangerous route through Mexico, in search of a better life in the United States.

In the second half of the year, the Belarusian authorities were accused by the European Union of facilitating the movement of migrants and asylum seekers towards the borders of Poland and Lithuania. The crisis became political, with border fences erected and people pushed back by Polish authorities. People became stranded literally in the middle, in cold and dismal conditions, as Belarus continued to push people to the border. MSF teams offered medical and humanitarian support where we had access in Belarus; we tried to work in Poland, before leaving at the end of the year, for lack of access being granted by the authorities.

In Libya, the severe violence perpetrated against migrants and refugees held in detention centres led us to suspend our activities in

Tripoli between June and September. The terrible conditions inside the country continued to push people to attempt to cross the central Mediterranean Sea, the world's deadliest migration route. In 2021, we maintained our search and rescue operations, on a new, self-chartered boat, the *Geo Barents*.

### DISEASE AND DISPLACEMENT CONTINUE IN THE SAHEL

Life for people across the Sahel region continued to deteriorate in 2021, with violence spreading deeper into Burkina Faso, Mali, Niger and Nigeria, and causing waves of displacement. Inside displacement camps, people are exposed to other dangers, such as epidemics and diseases caused by poor sanitation and hygiene conditions.

An upsurge in violence in northwestern Nigeria, especially in Zamfara and Katsina states, forced thousands of people to flee over the border into Niger, where our teams treated unprecedented numbers of children for severe malnutrition. We also responded to outbreaks of malaria, measles and meningitis, diseases which are particularly lethal in malnourished children, in Niger and other countries in the region.

Even medical care was not respected – in January, an MSF ambulance came under attack by armed militiamen in central Mali, resulting in the death of one of the patients it was transporting.

#### CHRONIC VIOLENCE CAUSES CRISES ACROSS COMMUNITIES

Enduring violence and conflict across a number of countries in 2021 led to continuing situations of hardship and crisis for people and communities.

People living in northeastern Democratic Republic of Congo (DRC), particularly North Kivu, South Kivu and Ituri provinces, have experienced decades of often horrific levels of violence. In North Kivu province – which experienced both DRC's twelfth Ebola outbreak and the devastating consequences of the eruption of volcano Mount Nyiragongo in 2021 – residents fled in scattered directions to escape the often-intense fighting occurring between the army and local armed groups. The people who have ended up internally displaced live in often terrible situations in camps, where transmissible diseases and sexual and gender-based violence are common.

In neighbouring Ituri province, even our teams were not immune from the violence; in late October, unknown armed attackers targeted an MSF convoy, injuring two staff. The attack forced us to first suspend our activities, and subsequently close our projects, in two health zones where access to healthcare is largely lacking.

The political, economic and security situations in Haiti significantly deteriorated in 2021, with the July assassination of the president and another devastating earthquake in August. Neighbourhoods in the capital Port-au-Prince have been taken over by armed gangs, who rule the streets, with abductions, violence and even murder becoming commonplace. As the streets are so unsafe, people in these areas are left unable to access healthcare.

In Cameroon, extreme violence in the country's English-speaking North-West and South-West regions has continued, leaving communities with difficult or no access to healthcare. In the North-West region, the forced withdrawal of our teams, due to an ongoing suspension by Cameroonian authorities, and the complete absence of humanitarian assistance in this part of the country, have only served to widen the gaping hole in medical services in an area badly affected by armed violence.

Our teams are present and respond to high medical needs for communities affected by ongoing and/or chronic violence in places



Rhoe Internally Displaced People camp, DR Congo. © Alexis Huguet/MSF

including Cabo Delgado province in Mozambique, Central African Republic, and parts of South Sudan.

### EXTREME SITUATIONS CAUSED BY EXTREME WEATHER

Whether due to the climate emergency or not, our teams responded to the often-disastrous consequences of extreme weather in 2021.

Severe floods hit South Sudan hard for the third consecutive year. Bentiu displaced people's camp and Mayom were again flooded out. Our teams delivered emergency healthcare and relief items, such as plastic sheeting and mosquito nets, to people. Increased rain due to climate change brought floods to parts of Niger, including the capital, Niamey. For the second year running, we saw unusually high numbers of patients with malaria and malnutrition in Niamey, an area where we have been working for the last 20 years.

At the other extreme, a lack of rain and drought in parts of Somalia exacerbated the 'hunger gap' or lean season between harvests. In Madagascar, deforestation worsened a devastating drought, leading to crop failure. In these places, our teams responded to high levels of malnutrition.

#### **PRACTICAL RESULTS FOR TB**

In late October, we announced positive early results from the TB PRACTECAL clinical trial. The trial, which aims to improve treatment for drug-resistant TB (DR-TB), showed that nearly nine out of 10 patients were cured using an all-oral drug regimen for six months. This is a drastic improvement on the standard two-year regimen, which only cures half of patients and involves daily painful injections, which often have significant side effects. These results have prompted the World Health Organization to update its DR-TB treatment recommendations.

We are enrolling patients for the endTB-Q trial, which seeks to add to the research to help revolutionise treatment for the toughest strains of DR-TB. Despite this progress, TB still remains a neglected disease, where treatment is often ill-adapted to patients' needs, and where further research on shorter and more patient-friendly protocols – including on appropriate paediatric treatments and diagnostics – is badly needed.

On 22 December 2021, we marked the 50th anniversary of the founding of MSF by a group of journalists and doctors in Paris. After 50 years of humanity, we continue to be guided by our core principles of independence and impartiality, and the humanitarian spirit that inspired our founders.

# TREASURER'S REPORT

#### **COMBINED ACCOUNTS 2021**

Once again, it's my honor to present MSF's audited combined Financial Statements. The combined accounts represent an aggregation of the audited Financial Statements of the entities listed on page 17, comprising 23 sections, 11 branch offices, 9 satellite organisations and MSF International. The combined Financial Statements give a view of MSF's work internationally and are a means of providing transparency and accountability to all stakeholders.

#### **INCOME**

After the unprecedented levels of generosity MSF experienced in the previous year, in 2021, Donors not only continued their financial support, but MSF actually experienced a 2 per cent increase in operating income, which rose to  $\in$ 1.936 billion ( $\in$ 1.902 billion in 2020). More importantly, gifts from individual donors, with a 5 per cent increase, increased their relative weight in the income mix and represent 87 per cent of the total income (84% in 2020).

MSF's individual donor base has remained stable: 7 million individual supporters, together with private institutions, provided 97.4 per cent of MSF's income in 2021. Income from States and public and multilateral organisations reached  $\in$ 29 million, representing 1.5 per cent of total income (1.4% in 2020). The remaining 1.4 per cent of MSF income came mainly from sales of relief goods to other humanitarian organisations and from interest on financial investments.

#### **EXPENDITURE**

Total operating expenditures in 2021 grew by 6.1 per cent, reaching  $\in$ 1.783 billion ( $\in$ 1.680 billion in 2020). Social mission expenditures saw a  $\in$ 81 million increase, reaching  $\in$ 1.434 billion ( $\in$ 1.353 billion in 2020), thus representing 80.4 per cent of the total operating expenditure (80.5 in 2020); General management and administration expenditure increased by  $\in$ 1 million, representing 4.4 per cent of total operating expenditure increased by  $\in$ 20 million, reaching  $\in$ 270 million ( $\in$ 250 million in 2020), representing 15.1 per cent of total operating expenditure, (14.9 per cent in 2020), partly related to the increased volume in donations.

The table below breaks down these categories further still:

		In millions of $\in$
	2021	2020
Programmes	1,149	1,081
Programme support	216	203
Awareness-raising and Access Campaign	43	43
Other humanitarian activities	26	26
Total social mission	1,434	1,353
Fundraising	270	250
Management and general administration	79	77
Total other expenses	349	327
Total	1,783	1,680

#### **PROGRAMME EXPENDITURE**

Countries where we ran programmes with spending over  $\in$  25 million in 2021 are listed below:

	In millions of €		
	2021	2020	
Democratic Republic of Congo	95	114	
Yemen	90	76	
South Sudan	80	78	
Central African Republic	70	69	
Nigeria	53	45	
Sudan	40	23	
Afghanistan	39	33	
Ethiopia	35	15	
Haiti	35	23	
Niger	34	27	
Syria	32	32	
Bangladesh	30	33	
Iraq	30	39	
Mali	30	27	
Lebanon	25	31	

The countries in this table accounted for 62 per cent of MSF's 2021 programme expenditure (2020: 62 per cent for the same countries). In 2021, as we discontinued surge interventions responding to the COVID-19 pandemic in several countries, MSF reduced the total number of countries in which MSF had interventions from 85 to 72, thus returning to pre-pandemic number of intervention countries. Expenditure in each country of intervention is set out in more detail on pages 38 to 73 of this report.

#### **RESULT FOR THE YEAR, RESERVES AND CASH**

The result for 2021, after adjusting for foreign exchange gains of  $\in$ 17 million, presents a surplus of  $\in$ 169 million ( $\in$ 192 million in 2020). This surplus increases the level of reserves (organisational capital and restricted funds) as of 31 December 2021 by  $\in$ 209 million (which includes the  $\in$ 169 million surplus and the impact of updating the value in Euros of the initial value of some Balance Sheet items) to  $\in$ 1.34 billion, or the equivalent to 9.1 months of the year's operating expenses (8.1 months for 2020). The level of cash and cash equivalents as of 31 December 2021 was  $\in$ 1.027 million ( $\in$ 828 million in 2020), or the equivalent to 6.9 months of the year's operating expenses (5.9 months for 2020). The comfortable level of reserves at the end of 2021 has given the opportunity for the Operational Directorates to plan for an increase in social mission expenditure in 2022.

Yvan Legris International Treasurer

# **AUDITORS' REPORT**



Ernst & Young Ltd Place de Pont-Rouge 1 P.O. Box 1575 CH-1211 Geneva 26 Phone: +41 58 286 56 56 Fax: +41 58 286 56 57 www.ey.com/ch

To the Members of the General Assembly of **Médecins Sans Frontières International, Geneva** 

Geneva, 30 May 2022

#### Report of the Independent Auditors to the Members of the Médecins Sans Frontières International General Assembly on the combined financial statements

As independent auditors we have been engaged to audit the accompanying combined financial statements of Médecins Sans Frontières International (the reporting entity, consisting of the entities set out in note 1.2 to the combined financial statements), on pages 11 to 36, which comprise the statement of financial activities, statement of financial position, statement of changes in funds, statement of cash flows and notes for the year ended 31 December 2021.

#### International Board's responsibility for the combined financial statements

The International Board is responsible for the preparation of these combined financial statements in accordance with the requirements of Swiss GAAP FER. This responsibility includes designing, implementing and maintaining an internal control system relevant to the preparation of the combined financial statements that are free from material misstatement, whether due to fraud or error. The International Board is further responsible for selecting and applying appropriate accounting policies and making accounting estimates that are reasonable in the circumstances.

#### Auditors' responsibility

Our responsibility is to express an opinion on these combined financial statements based on our audit. We conducted our audit in accordance with Swiss Auditing Standards. Those standards require that we comply with ethical requirements and plan and perform the audit to obtain reasonable assurance about whether the combined financial statements are free from material misstatement.

An audit involves performing procedures to obtain audit evidence about the amounts and disclosures in the combined financial statements. The procedures selected depend on the auditor's judgment, including the assessment of the risks of material misstatement of the combined financial statements, whether due to fraud or error. In making those risk assessments, the auditor considers the internal control system relevant to the entity's preparation of the combined financial statements in order to design audit procedures that are appropriate in the circumstances, but not for the purpose of expressing an opinion on the existence and effectiveness of the entity's internal control system. An audit also includes evaluating the appropriateness of the accounting policies used and the reasonableness of accounting estimates made, as well as evaluating the overall presentation of the combined financial statements. We believe that the audit evidence we have obtained is sufficient and appropriate to provide a basis for our audit opinion.

#### Opinion

In our opinion, the combined financial statements for the year ended 31 December 2021 give a true and fair view of the financial position, the results of operations and the cash flows in accordance with Swiss GAAP FER.

#### **Emphasis of matter**

We draw attention to Note 1 of the combined financial statements, which describes their basis of preparation. Our opinion is not modified in respect of this matter.

Ernst & Young Ltd

Anne-Céline Bosviel Licensed Audit Expert Auditor in charge

Laurent Bludzien Licensed Audit Expert

# **COMBINED FINANCIAL STATEMENTS** FOR THE YEAR ENDED 31 DECEMBER 2021

Tackling COVID-19 in Lebanon, through prevention and vaccination. © Tracy Makhlouf/MSF

### **STATEMENT OF FINANCIAL ACTIVITIES**

					In thousands of $ otin$
	Notes	Unrestricted	Restricted	2021	2020
Individuals	2.1.1/4.2.1	1,603,443	71,368	1,674,811	1,598,791
Private institutions	2.1.1/4.2.1	125,391	85,406	210,796	249,292
Private income		1,728,834	156,774	1,885,607	1,848,083
Public institutional income	2.1.2	927	27,787	28,714	26,452
Other operating income	2.1.3/4.2.1	21,320	-	21,320	27,172
Operating income	2.1	1,751,081	184,561	1,935,642	1,901,706
Programmes	2.2.1/2.2.3	980,842	167,692	1,148,534	1,080,724
Programme support	2.2.1/2.2.4	210,771	4,931	215,702	203,170
Awareness-raising and Access Campaign	2.2.1/2.2.5	43,426	-	43,426	42,561
Other humanitarian activities	2.2.1/2.2.6	26,426	-	26,426	26,183
Social mission		1,261,466	172,623	1,434,089	1,352,639
Fundraising	2.2.7	269,288	512	269,800	249,640
Management and general administration	2.2.8	77,826	1,049	78,875	77,531
Other operating expenses		347,114	1,561	348,675	327,171
Operating expenses	2.2	1,608,580	174,184	1,782,763	1,679,810
Operating surplus		142,501	10,377	152,878	221,897
Financial surplus/(deficit)	2.3	-993	5,315	4,322	3,405
Extraordinary (deficit)/surplus	2.4	-5,379	-	-5,379	-11,594
Net exchange gain/(loss) unrealised and realised	2.2.9	16,422	1,039	17,461	-21,610
TOTAL SURPLUS BEFORE CHANGES IN FUNDS		152,551	16,731	169,282	192,098
Change in restricted funds			-16,731	-16,731	-3,310
Change in unrestricted funds		-152,551	-	-152,551	188,788
TOTAL DEFICIT/SURPLUS AFTER CHANGES IN FUNDS		-	-	-	-

## **STATEMENT OF FINANCIAL POSITION**

		In thousands of $ otin$	
	Notes	2021	2020
Cash and cash equivalents	3.1	1,027,493	827,624
Inventories	3.2	68,590	70,921
Grants receivable	3.3	52,360	29,058
Contributions receivable	3.4	41,884	49,968
Other receivables	3.5	146,268	121,831
Prepaid expenses and accrued income		24,114	19,339
Other assets		3,027	5,895
Current assets		1,363,738	1,124,635
Receivables	3.3/3.5	7,339	6,256
Financial assets	3.6	70,568	52,757
Property, plant and equipment	3.7	270,812	253,800
Intangible assets	3.7	22,904	21,993
Non-current assets		371,623	334,806
Assets		1,735,361	1,459,441
Deferred income	3.8	43,244	27,310
Accounts payable and accrued expenses	3.9	193,015	172,340
Financial debts	3.11	6,570	6,396
Provisions	3.12	46,781	34,000
Current liabilities		289,610	240,047
Deferred income	3.8	21,629	4,000
Accounts payable and accrued expenses	3.9	15,206	15,384
Financial debts	3.11	44,058	49,623
Provisions	3.12	20,190	14,533
Non-current liabilities		101,083	83,539
Liabilities		390,692	323,585
Restricted funds		41,647	32,155
Capital for foundation		7,845	6,725
Minimum compulsory level of retained earnings		573	531
Translation reserves		48,514	16,882
Unrestricted funds		1,246,090	1,079,563
Organisational capital		1,303,021	1,103,701
Liabilities, funds and capital		1,735,361	

### **STATEMENT OF CHANGES IN FUNDS**

Funds represent the cumulative surpluses and deficits of current and previous years. They comprise:

- Restricted funds, which include permanently and temporarily restricted funds (see definition of restrictions in note 2.1). Permanently restricted funds may be capital funds, where the assets are required by the donors to be invested or retained for long-term use, rather than expended short term, or they may be the minimum compulsory level of funds to be maintained in some countries. Temporarily restricted funds are funds that MSF will be allowed to use after the end of the contractual commitment.
- Organisational capital, which represents: capital for foundation; compulsory retained earnings within certain combined entities; translation adjustments arising from the translation of entities' financial statements into euros; and unrestricted funds, which are unspent donor non-designated funds to be spent at the discretion of MSF to further its social mission.

In thousands of €

2021	Notes	2020	Change in subscribed capital	lmpact of exchange rate	Other movements	Net change	2021
Temporarily restricted funds	Pages 15-16	27,888	-	-	-5,278	16,437	39,047
Permanently restricted funds		4,267	-	-	-1,961	294	2,600
Restricted funds		32,155	-	-	-7,239	16,731	41,647
Capital for foundation		6,725	1,119	-	-	-	7,845
Compulsory retained earnings		531	-	-	48	-6	573
Translation reserves	1.5	16,882	-	31,633	-	-	48,514
Unrestricted funds		1,079,563	-	-	13,970	152,557	1,246,090
Organisational capital		1,103,701	1,119	31,633	14,018	152,551	1,303,021

In thousands of €

2020	Notes	2019	Change in subscribed capital	Impact of exchange rate	Other movements	Net change	2020
Temporarily restricted funds	Pages 15-16	27,035	-	-	-1,346	2,199	27,888
Permanently restricted funds		8,470	-	-	-5,312	1,110	4,267
Restricted funds		35,504	-	-	-6,659	3,310	32,155
Capital for foundation		6,438	287	-	-	-	6,725
Compulsory retained earnings		1,368	-	-	-839	1	531
Translation reserves	1.5	39,241	-	-22,359	-	-	16,882
Unrestricted funds		882,017	710	-	8,049	188,787	1,079,563
Organisational capital		929,064	997	-22,359	7,211	188,788	1,103,701

The details of temporarily restricted funds by destination are disclosed overleaf (page 14), where only countries to which more than  $\in$  500,000 worth of movements in funds are disclosed (countries presenting movement of funds below this threshold are presented together in the line 'Other projects and transversal activities').

Restricted funds donated to MSF are generally spent in the same year and not kept in reserves. A fund presenting a clear balance at year end does not mean that MSF is no longer active in the country, but that funds restricted to this country are depleted.

MSF's decision to intervene in a given context is primarily driven by medical and humanitarian needs and not by the allocation of received grants or donations. MSF accepts earmarked funds only for causes where medical programmes already exist, and relies first on unallocated funds to ensure the continuity of all ongoing and new interventions.

Other movements in the changes in funds mostly relate to reclassification or changes in the nature of reserves of corresponding funds, e.g. funds restricted in time but not in destination reaching their maturity date, and being thereof released from their restriction.

#### **DETAIL OF CHANGES IN TEMPORARILY RESTRICTED FUNDS PER COUNTRY**

Covid-19 donations of 2020 and 2021 are included in the missions below:

In thousands of  $\in$ 

	2020	Allocation (A)	Transfer between projects (B)	Utilisation (C)	Forex gain/ loss (D)	Net change (A+B+C+D)	Other movements	2021
Afghanistan	235	15,607	24	15,288	102	445	-459	221
Bangladesh	-	5,047	-19	4,935	59	152	-152	-
Brazil	-	2,259	1,921	4,084	71	168	-168	-
Burkina Faso	-	895	112	1,007	-	-	-	-
Cameroon	-	1,726	44	1,770	-	-	-	-
Central African Republic	-	4,640	293	4,949	17	1	-1	-
Colombia	-	665	-	669	5	1	-1	-
Democratic Republic of Congo	336	9,929	751	10,819	31	-108	-228	-
Emergency	-	690	-148	516	-	26	-26	-
Eswatini	-	917	-	925	8	-	-	-
Ethiopia	-	5,681	-224	5,335	34	156	-156	-
France	-	1,252	84	1,337	-	-	-	_
Georgia		1,513	-	1,513	-	-	-	
Greece	291	2,501	35	2,638	-1	-103	-	188
Guinea	96	360	106	582	20	-96	-	100
Haiti		6,263	78	5,796	26	571	-516	55
Honduras	-						-510	55
India	-	1,255	1 201	1,254	-	1 438		- 154
	634	8,020		7,881	98		-919	
Iraq	283	2,977	1,046	4,298	-3	-278	-5	1
Italy	-	810	-	-	-	810	-	810
Jordan	104	379	256	745	7	-103	-1	-
Kenya	-	6,020	6	6,038	13	1	-1	-
Lebanon	97	4,506	34	4,662	30	-92	-4	-
Liberia	-	976	-	969	-	6	-6	-
Libya	-	1,030	-	1,043	13	-	-	-
Madagascar	-	3,226	18	3,250	25	19	-19	-
Malawi	-	804	-	810	11	6	-6	-
Mali	-	1,834	169	1,919	-2	82	-82	-
Mexico	-	1,028	75	1,062	-2	39	-39	-
Mozambique	359	996	199	1,199	4	-	-	359
Myanmar	-	1,738	681	2,394	7	32	-32	-
Niger	-	2,626	518	3,144	-	-	-	-
Nigeria	-	3,277	81	3,337	-17	3	-4	-
Palestine	-	2,273	-	2,169	6	110	-110	-
Peru	-	995	265	1,262	16	14	-10	4
Search and rescue operations	8	872	157	1,055	26	-	-	8
Sierra Leone	111	4,055	188	4,176	2	68	-20	160
Somalia	451	243	8	733	185	-297	-	153
South Africa	_	2,268	376	2,651	7	-	-	_
South Sudan	9	7,000	479	9,802	36	-2,288	2,279	1
Sudan	-	3,626	253	3,888	10	2	-2	
Syria	22	1,471	111	1,507	9	84	-71	35
Tanzania	-	3,677	14	3,691	-	-	-/ 1	
Uganda	-	1,821	109	1,938	9	-	-	
Uzbekistan	-	905	109	922	1	- 3	-3	
Venezuela	-	2,043	4	2,047	1	1	-3	
Yemen	155	12,699	4 2,665	15,426	222	160	-238	- 77
Restricted in time		12,099	2,003 4,826	13,420			-238	
Headquarters programme support	18,480 -267	7,053	4,826	6,595	2,175 20	19,980 847	-2,363 -233	36,097 347
Private fundraising	-	195	229	512	87	-	-	
Management and general administration	-	995	54	1,049	-	-	-	_
Other and transversal activities	6,483	22,960	-16,469	8,589	-2,329	-4,426	-1,681	376
Total temporarily restricted funds	27,888	189,582	-	174,184	1,039	16,437	-5,278	39,047

# **STATEMENT OF CASH FLOWS**

		In thousands of €
CASH FLOWS FROM OPERATING ACTIVITIES Notes	2021	2020
Total operating income	1,935,642	1,902,450
Operating and exceptional expenses relating to fundraising	275,179	-262,061
Change in provisions on receivables	-24	10,878
Change in receivables from private donors	-33,727	-29,326
Change in deferred income	26,333	-4,446
Change in receivables from public institutions	-2,991	4,294
Change in public institutional liabilities	5,600	-5,185
1. Cash flows from income-generating activities	1,655,654	1,616,606
Total operating expenses (excluding fundraising)	-1,512,964	-1,430,169
Depreciation, amortisation	22,203	19,201
Change in provisions on operating activities	16,928	9,281
Change in inventories	3,232	-16,257
Change in other receivables and current assets	1,425	-14,331
Change in other liabilities	10,498	30,645
2. Cash flows used for humanitarian and other activities	-1,458,678	-1,401,630
Net cash flows from operating activities (A) = 1+2	196,976	214,975

#### **CASH FLOWS FROM INVESTING ACTIVITIES**

Income from subsidies and from proceed of assets	82	82
Investments in financial assets	-13,897	-9,457
Investments in tangible assets	-28,859	-22,210
Investments in intangible assets	-7,307	-6,571
Disposal of non-current assets	1,721	9,084
Provisions related to investing activities	-	63
Change in investment subsidies liabilities	-296	3,619
Net cash from investing activities (B)	-48,555	-25,516

#### **CASH FLOWS FROM FINANCING ACTIVITIES**

Net result from financial activities	4,322	3,405
Change in financial debts	-4,145	-5,762
Change in capital	1,119	997
Net cash from financing activities (C)	1,296	-1,361

#### **OTHER CASH FLOWS**

Effect of exchange rate fluctuations (D)	50,151	-38,723
CHANGE IN CASH AND EQUIVALENTS (A+B+C+D)	199,968	149,376
OPENING CASH AND EQUIVALENTS (E)	827,624	678,248
CLOSING CASH AND EQUIVALENTS (A+B+C+D+E)	1,027,493	827,624

Clinical Mentor Morie observes as a mentee completes vital signs on a patient in ICU, Kenema Hospital, Sierra Leone. © Mohammed Sanabani /MSF

# **NOTES TO THE STATEMENT**

## **1 BASIS OF REPORTING**

#### **1.1 BASIS OF PREPARATION**

These Financial Statements are based on a combination. A combination aggregates the Financial Statements of several separate entities which are not inter-related by investments into a single group, whereas a consolidation collates different affiliates of a single parent entity in its Financial Statements. All entities are combined following the combination method outlined under 1.2. These Financial Statements were reviewed by the International Board on 25 May 2022 and will be presented for approval by the International General Assembly on 30 June 2022.

#### **1.2 BASIS OF COMBINATION**

#### Scope of combination

The following entities' results were included based on the specific method described in this disclosure:

MSF Australia	1–9 Glebe Point Road, Glebe NSW 2037, Australia
MSF Austria	Taborstraße 10 A-1020, Vienna, Austria
MSF Belgium	Rue de l'Arbre Bénit 46, 1050 Brussels, Belgium
MSF Brazil	Avenida Rio Branco, 135 - 11 Andar Centro CEP 20040-912 Rio de Janeiro, RJ Brazil
MSF Canada	551 Adelaide Street West, Toronto, Ontario M5V 0N8, Canada
MSF Colombia	Transversal 17 Nº 45D-31, Bogotá, Colombia
MSF Czech Republic	Lékaři bez hranic, o.p.s, Zenklova 2245/29, 180 00 Praha 8, Czech Republic
MSF Denmark	Strandlodsvej 44, 2, 2300 København S, Denmark
MSF Eastern Africa	3rd Floor, Pitman House, Jakaya Kikwete Road, Nairobi, Kenya
MSF Finland	Kumpulantie 5, 00520 Helsinki, Finland
MSF France	14-34 avenue Jean Jaures, 75019 Paris, France
MSF Germany	Schwedenstraße 9, D-13359 Berlin, Germany
MSF Greece	15 Xenias St., 115 27 Athens, Greece
MSF Hong Kong	22/F Pacific Plaza, 410– 418 Des Voeux Road West, Sai Wan, Hong Kong
MSF India	5th Floor, Okhla NSIC Metro Station Building, New Delhi - 110020
MSF International	Rue de Lausanne 78, Case Postale 1016, CH-1211 Geneva 1, Switzerland
MSF Ireland	9–11 Upper Baggot Street, Dublin 4, Ireland
MSF Italy	Via Magenta 5, 00185 Rome, Italy
MSF Japan	Forecast Waseda FIRST 3F, 1-1 Babashita-cho, Shinjuku-ku, Tokyo 162-0045, Japan
MSF LAT	Avenida Santa Fe 4559 C1425BHH, Ciudad de Buenos Aires, Argentina
MSF Logistique	3 Rue du Domaine de la Fontaine, 33700 Mérignac, France
MSF Luxembourg	68, rue de Gasperich L-1617, Luxembourg
MSF Luxembourg Etablissement d'Utilité Publique	68, rue de Gasperich L-1617, Luxembourg
MSF Mexico	56, Fernando Montes de Oca, Condesa, 06140 Ciudad de México, CDMX, Mexico
MSF New Zealand	118 Stone Wall Rise, Maungatapere, Whangarei 0179, New Zealand
MSF Norway	Hausmannsgate 6, Postboks 8813 Youngstorget, 0028 Oslo, Norway
MSF Poland	ul. Emilii Plater 28 lok. IX/ALW. 00-688 Warszawa, Poland
MSF South Africa	70 Fox Street,9th Floor, Marshalltown, Johannesburg, PO Box 61624, Marshalltown 2107
MSF South Korea	9th Floor, Apple-Tree Tower, 443, Teheran-ro, Gangnam-gu, Seoul 06158, Republic of Korea
MSF Spain	Carrer de Zamora 54, 08005 Barcelona, Spain
MSF Supply	Chée de Vilvorde, Vilvoordsestweg 140, 1120 Neder-Over-Heembeek, Belgium
MSF Sweden	Fredsborgsgatan 24, 3 trappor, Box 47021, 100 74 Stockholm, Sweden
MSF Switzerland	Rue de Lausanne 78, Case Postale 1016, CH-1211 Geneva 1, Switzerland
MSF Taiwan	7F., No. 35, Sec. 3, Minquan E. Rd., Zhongshan Dist., Taipei City 104, Taiwan
MSF The Netherland	Plantage Middenlaan 14, 1018 DD, Amsterdam, Netherlands
MSF UK	Lower Ground Floor, Chancery Exchange, 10 Furnival Street, London, EC4A 1AB, UK
MSF Uruguay	Luis Alberto de Herrera 1248 – Torre Plaza, Unidad 051 - CP 11300, Montevideo, Uruguay
MSF USA	40 Rector Street, 16th Floor, New York, NY, 10006-1751, United States
Ärzte Ohne Grenzen Foundation	Schwedenstraße 9, D-13359 Berlin, Germany
Epicentre	14-34 avenue Jean Jaures, 75019 Paris, France
Fondation MSF	14-34 avenue Jean Jaures, 75019 Paris, France
Fondation MSF Belgique	Rue de l'Arbre Bénit 46, 1050 Brussels, Belgium
SCI MSF	14-34 avenue Jean Jaures, 75019 Paris, France
Shared IT Services	Lékari bez hranic, o.p.s, Zenklova 2245/29, 180 00 Praha 8, Czech Republic

MSF New Zealand and MSF Poland were added to the combined reporting as of 1 January 2021.

The combined Financial Statements comprise the: Statement of Financial Activities, Statement of Financial Position, Statement of Changes in Funds, Statement of Cash Flows, and Notes to the Financial Statements.

#### **Equity accumulation**

Since the first combination of an entity does not result from the purchase of shares, combined organisational capital represents the aggregation of combined entities' capital. Investments between combined entities are eliminated against capital.

#### Initial measurement of the combined entities' assets and liabilities

Since the first combination of an entity does not result from the purchase of shares but from a pooling of economic interests, neither goodwill nor fair value adjustments exist. The assets and liabilities of each combined entity are initially measured at net book value, based on the Swiss Generally Accepted Accounting Principles and all transactions between entities have been eliminated.

#### Subsequent measurement of the combined entities' assets and liabilities

After the first combination, capital gains or losses, provision allowances and reversals contribute to the combined surplus or deficit. Subsequent measurements of the assets and liabilities are booked, respectively, at the net book value less depreciation and impairment, and at par value. For further details, refer to the corresponding notes.

#### **1.3 RELATED PARTIES**

All the entities disclosed above are related parties, as well as the International Board members disclosed under Note 5.4.4.2 – Remuneration of International Directors and Managers.

#### **1.4 BASIS OF PRESENTATION**

The combined Financial Statements comply with the articles of the association MSF International, and with the Swiss Generally Accepted Accounting Principles (Swiss GAAP FER/RPC including Swiss GAAP FER/RPC 21).

The Financial Statements are presented in euros. They are prepared in accordance with the historical cost convention.

Figures are rounded to the nearest thousand euros. Rounding differences may exist within summations.

#### **1.5 CURRENCY CONVERSION**

The individual Statements of Financial Position of the combined entities are translated into euros at the year-end rate.

The individual Statements of Financial Activities of the combined entities are translated at the average rate for the current year (see note 2.2.9). The translation reserve is recognised in the Statement of Financial Positions and summarises the gains/losses resulting from varying exchange rates over the years. The main currency exchange rates compared to the euro are as follows:

	<b>Closing rate</b>		Average rate	
	2021	2020	2021	2020
ARS	116.46	103.15	112.39	80.30
AUD	1.56	1.59	1.57	1.65
BRL	6.31	6.37	6.38	5.89
CAD	1.44	1.56	1.48	1.53
CHF	1.03	1.08	1.08	1.07
CNY	7.19	8.02	7.63	7.88
COP	4596.75	4,191.89	4420.16	4,218.88
CZK	24.86	26.24	25.64	26.45
DKK	7.44	7.44	7.44	7.45
EUR	1.00	1.00	1.00	1.00
GBP	0.84	0.90	0.86	0.89
HKD	8.83	9.51	9.19	8.86
INR	84.23	89.66	87.44	84.65
JPY	130.38	126.49	129.88	121.87
KES	127.31	132.62	128.62	120.25
KRW	1346.38	1,336.00	1354.06	1,345.70
MXN	23.14	24.42	23.99	24.51
NOK	9.99	10.47	10.16	10.72
NZD	1.66	1.70	1.67	1.76
PLN	4.60	4.53	4.57	4.54
SEK	10.25	10.03	10.15	10.48
SGD	1.53	1.62	1.59	1.57
TWD	31.40	34.43	33.01	33.54
USD	1.13	1.23	1.18	1.14
UYU	50.07	51.20	51.02	47.44
ZAR	18.06	18.02	17.48	18.76

#### **1.6 CHANGE IN ACCOUNTING POLICIES AND DISCLOSURES**

The 2021 Financial Statements do not contain any changes in accounting policies compared with 2020. The 2021 Financial Statements present some minor disclosure reclassifications of 2020 figures aim at isolating non-current receivables (grant contribution and other receivables) from current ones.

#### **1.7 FINANCIAL RISK MANAGEMENT**

Due to the nature of its activities, MSF might be exposed to financial market risk - including foreign currency risk, interest rate risk, credit risk and liquidity risk.

Risk management is conducted by each MSF entity Board of Directors. Risks are assessed in collaboration with the operating units and any mitigation measure is decided and implemented under the regular supervision of each entity Board of Directors.

#### Foreign currency risk

Some MSF entities use forward foreign exchange contracts to hedge the exposure to foreign exchange risks arising from significant internal transfers denominated in a different currency to the one in which the income is recognised or the expenditure will be incurred.

#### Interest rate risk

There is no interest rate risk for MSF since all long-term loans are at fixed rates.

#### **Credit risk**

MSF prioritises the security of its cash and cash equivalents. Investments are generally held in liquid securities, and in banks of high credit rating. The receivables are mostly from states with a low credit risk. Other positions are not material, or are covered by provisions. Investments are allowed only in liquid securities and only with counterparties that have a high credit rating.

#### Liquidity risk

The income stream of MSF is unpredictable and volatile. The expenditure, while more predictable, is subject to unforeseen fluctuations due to unplanned emergencies. The liquidity risk arises from this mismatch of timing between flows of income, operating expenses and capitalised expenses. It is managed through a policy of holding sufficient levels of reserves to safely cover working capital needs, provide a buffer and support our response to emergencies. The reserve levels are regularly monitored to minimise the liquidity risk.

### **2 NOTES TO THE STATEMENT OF FINANCIAL ACTIVITIES**

#### **2.1 OPERATING INCOME**

MSF's income comprises contributions from public generosity and public institutional bodies, as well as revenues from other activities. Private income is donated by individuals and private organisations (companies, trusts and foundations, and other non-profit organisations). Public institutional income represents grants (i.e. contributions based on contracts for specific projects), subsidies and donations received from or pledged directly by public institutional bodies, such as governments or agencies. Other income is mainly from merchandising, equipment and services provided to others, and financial transactions.

#### Restrictions

Income is considered as restricted only when subject to a donor-imposed restriction. Donors include all the external parties that contribute to MSF's resources. A donor-imposed restriction is a stipulation and limitation on the use of contributed assets or monetary donations. The restriction can relate to purpose (country, programme or activity), time or other specific conditions imposed by donors (e.g. vaccines). Funds received for emergencies are treated as restricted if the emergency is explicitly specified by the donor or can be inferred from circumstances, but are otherwise regarded as unrestricted, as the provision of emergency aid embodies MSF's mission.

Donations with donor-imposed restrictions are reported as restricted for their full amount. Restricted funds that have not been used at the end of the year are presented in separate sections of the balance sheet.

#### Donations

Donations are based on non-reciprocal transfers of cash or other assets, or cancellation of liabilities. They are recognised as income upon receipt.

#### Grants

Grants, whether public or private, are recognised as income for the allowable expenses incurred in the current year. At year-end, the difference between the cash received and the cumulative expenses incurred is accounted for as grants receivable and deferred income.

#### In-kind donations and services

Occasionally, MSF receives donations in kind, primarily in the form of the free use of goods or services (drugs and medical equipment in the field, consultancies and travel miles in headquarters). These contributions, as acts of volunteering to work in MSF's humanitarian projects, are not recorded in the accounts. They are estimated at the fair market value based on the donation certificate or on the contract entered into with the donors as follows:

		In thousands of €
	2021	2020
Headquarters	2,686	3,635
Field programme expenses	1,996	1,747
In-kind donations - COVID	930	1,278
In-kind donations and services	5,612	6,660

#### **2.1.1 PRIVATE INCOME**

2.1.1 PRIVATE INCOME		In thousands of $ e $
	2021	2020
Donations	1,355,028	1,300,157
Legacies and bequests	319,653	298,511
Membership fees	129	123
Income from individuals	1,674,811	1,598,791

Legacies and bequests are accounted for at their best estimated amount when legally transferred to MSF.

		In thousands of $ e $
	2021	2020
Companies	74,896	95,230
Trusts and foundations	92,504	115,046
Lottery and special events	39,379	35,331
Joint appeals	1,195	828
Other private institutions	2,822	2,857
Income from private institutions	210,796	249,292

#### **2.1.2 PUBLIC INSTITUTIONAL INCOME**

The table below presents the breakdown of donations and grants awarded by public institutional bodies. Funds are not accepted from governments or other parties who are directly involved in conflicts to which MSF is responding. In 2016, MSF decided to suspend funding from the EU, its Member States and Norway in response to EU decisions on migration policy.

		€
	2021	2020
Switzerland	7,500	11,731
Canada	15,176	6,601
Japan	-	2,294
International Drug Purchase Facility (UNITAID)	2,616	2,543
The Global Fund to Fight AIDS, Tuberculosis and Malaria (GFATM)	1,017	1,664
UN institutions	47	-
Other public institutions	2,358	1,619
Public institutional income	28,714	26,452

#### 2.1.3 OTHER INCOME

		In thousands of $ e $	
	2021	2020	
Investment subsidies recorded as income	82	82	
Merchandising	59	634	
Equipment and services provided to other organisations	13,257	17,389	
Other revenues	7,921	9,067	
Other income	21,320	27,172	

#### **2.2 OPERATING EXPENSES**

#### **2.2.1 FUNCTIONAL EXPENSES**

#### SOCIAL MISSION

SOCIAL MISSION					In thousands of $ otin$
Nature of expenses	Programmes	Programme support	Awareness- raising and Access Campaign	Other humanitarian activities	Total social mission
Personnel costs	569,452	149,399	25,581	6,851	751,282
Medical and nutrition	214,965	122	1	8,204	223,292
Travel and transportation	133,167	3,052	314	3,800	140,333
Office expenses	84,145	7,914	1,671	1,092	94,823
Logistics and sanitation	68,199	2,297	4	1,185	71,684
Professional services	15,684	9,599	3,675	212	29,170
Communications	22,394	849	966	182	24,390
Grants to external partners	9,985	4	-	4,239	14,227
Depreciation	7,095	1,899	77	33	9,103
Taxes	2,688	1,722	166	198	4,774
Promotional expenses	-	1,169	2,181	11	3,360
Publications	-	191	2,496	62	2,749
Bank fees	2,904	168	2	12	3,086
Others	17,857	4,828	326	51	23,062
TOTAL BEFORE OVERHEADS	1,148,534	183,212	37,460	26,132	1,395,337
Overheads allocation	-	32,491	5,967	294	38,751
TOTAL AFTER OVERHEADS ALLOCATION	1,148,534	215,702	43,426	26,426	1,434,089

#### OTHER EXPENSES

#### SOCIAL MISSION AND **OTHER EXPENSES TOTAL**

Nature of expenses	Fundraising	Management and general administration	Total other operating expenses	Overheads	2021	2020
Personnel costs	57,994	52,382	110,376	22,485	884,143	868,157
Medical and nutrition	-	4	4	7	223,303	204,737
Travel and transportation	1,365	619	1,985	239	142,557	121,287
Office expenses	5,217	2,814	8,032	21,279	124,134	120,926
Logistics and sanitation	104	2	106	1	71,792	60,386
Professional services	34,110	7,226	41,337	4,348	74,855	59,933
Communications	24,109	281	24,390	1,404	50,185	43,192
Grants to external partners	-	61	61	78	14,366	16,612
Depreciation	1,815	573	2,387	10,198	21,689	19,201
Taxes	1,665	971	2,639	1,214	8,627	8,635
Promotional expenses	99,626	174	99,799	319	103,478	107,122
Publications	24,664	219	24,882	81	27,712	23,590
Bank fees	3,692	889	4,581	146	7,813	7,976
Others	3,156	1,098	4,254	793	28,109	18,056
TOTAL BEFORE OVERHEADS	257,516	67,313	324,833	62,593	1,782,763	1,679,810
Overheads allocation	12,283	11,558	23,841	-62,593	-	-
TOTAL AFTER OVERHEADS ALLOCATION	269,800	78,872	348,675	-	1,782,763	1,679,810

Expenses are allocated according to the full cost method. The principle of the full cost method is to collate under each expense category not only the direct costs that are specifically associated with it (direct allowable costs), but also an apportionment of the indirect costs (overheads). Therefore, all expenditure categories include salaries, direct costs and allocated overheads (e.g. building costs and depreciation).

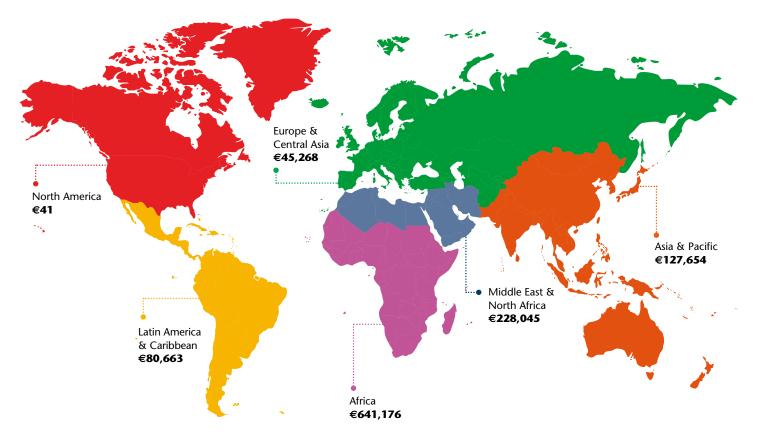
Overheads correspond to expenses which are required to operate general organisational functions, and which cannot be directly attributed to any other cost category.

#### **2.2.2 PERSONNEL EXPENSES**

	Employees in headquarters	International field staff	Locally hired field staff	Consultants	2021	2020
Programmes	-	194,197	373,176	2,079	569,452	571,246
Programme support	139,731	4,197	4,435	1,036	149,399	142,825
Awareness-raising and Access Campaign	25,581	-	-	-	25,581	25,145
Other humanitarian activities	6,851	-	-	-	6,851	4,269
Fundraising	57,994	-	-	-	57,994	53,606
Management, general and administration	52,382	-	-	-	52,382	47,960
Overheads	22,485	-	-	-	22,485	23,106
Personnel expenses	305,023	198,394	377,611	3,115	884,143	868,157

In thousands of otin

#### 2.2.3 PROGRAMME EXPENSES BY NATURE AND REGION



	Africa	Asia & Pacific	Europe & Central Asia	Latin America & Caribbean	Middle East & North Africa	North America	Transversal	2021	2020
Personnel costs	307,756	63,960	27,987	40,567	119,198	36	9,497	569,001	571,246
Medical and nutrition	111,354	25,982	5,478	13,075	57,819	-	899	214,608	195,127
Travel and transportation	87,016	13,059	2,659	9,933	17,320	-	2,992	132,979	112,878
Office expenses	48,521	7,925	3,948	8,217	13,866	5	1,379	83,861	82,986
Logistics and sanitation	44,187	5,770	1,942	6,025	9,458	-	755	68,138	56,221
Communications	15,342	1,779	664	1,304	2,614	-	662	22,364	17,254
Professional services	4,206	2,045	1,220	1,045	1,852	-	5,271	15,640	12,362
Private grants	4,614	711	435	-267	1,235	-	3,256	9,985	11,932
Depreciation	2,568	3,481	59	55	132	-	799	7,094	3,033
Financial expenses	1,563	131	35	272	862	-	34	2,897	2,768
Taxes	1,176	1,026	100	203	79	-	98	2,681	2,537
Others	12,872	1,785	741	234	3,609	-	46	19,286	12,380
Programmes	641,176	127,654	45,268	80,663	228,045	41	25,687	1,148,534	1,080,724

In thousands of €

Programme expenses represent expenses incurred in the field or by the headquarters on behalf of the field, as well as grants/donations awarded/given to other organisations.

Transversal expenses are composed of activities covering more than one country, such as search and rescue operations, which represent  $\in$  6.6 million, and other transversal and unallocated activities.

#### 2.2.4 PROGRAMME SUPPORT

Programme support relates to expenses incurred in headquarters and regional offices in order to carry out MSF humanitarian operations (e.g. project design, monitoring and evaluation, recruitment of international staff, activities designed to improve the quality and the effectiveness of MSF operations).

## 2.2.5 AWARENESS-RAISING AND ACCESS CAMPAIGN

Awareness-raising costs comprise expenses incurred by MSF public communications activity in furtherance of its social mission. They represent the situations where MSF acts as a witness and speaks out about the plight of the people it serves to alert, mobilise or denounce, and put pressure on responsible parties in order to stimulate action. It is also when we provide public information to render account of our action and the field reality we see.

MSF's Access Campaign is made up of a team of medical, legal, policy and communications specialists. It brings down barriers that keep people from getting the treatment they need to stay alive and healthy. The Access Campaign advocates for effective drugs, tests and vaccines that are available, affordable, suited to the people we care for, and adapted to the places where they live.

	In thousand of a				
	2021 202				
Awareness-raising	38,378	37,319			
Access Campaign	5,048	5,242			
Total	43,426	42,561			

#### 2.2.6 OTHER HUMANITARIAN ACTIVITIES

The other humanitarian activities consist primarily of the cost of the goods sold and services provided to other organisations, as well as MSF's contribution to the Drugs for Neglected Disease *initiative* (DNDi, see Note 5.1).

#### **2.2.7 FUNDRAISING**

Fundraising expenses represent the costs incurred for raising funds from all possible sources of income, be they private or public institutional.

#### 2.2.8 MANAGEMENT AND GENERAL ADMINISTRATION

Management and general administration consists primarily of expenses associated with executive management, headquarters finance and human resources management, internal communication and the associative life of the organisation.

#### 2.2.9 NET EXCHANGE GAINS/LOSSES UNREALISED AND REALISED

Net realised exchange gains/losses represent the gains/losses generated from foreign currency transactions entered into during the year by the various offices. Net unrealised gains/losses represent the gains/losses resulting from the revaluation of the Statement of Financial Position items of reporting entities that are not expressed in their functional currency.

#### **2.3 FINANCIAL ACTIVITIES**

Financial activities represent income and expenses resulting from financial and investment activities.

	I	n thousands of €
	2021	2020
Financial income	5,852	4,441
Financial expenses	-1,530	-1,036
Financial Surplus/(Deficit)	4,322	3,405

#### **2.4 EXTRAORDINARY ACTIVITIES**

Exceptional activities represent income and expenses not related to operating or financial activities. In 2020 they relate to the sale of the main headquarters building in Geneva (Extraordinary income referred to the sale price, while extraordinary expenses referred to the write-off of the net book value), and to an exceptional provision for tax.

	In thousands of		
	2021	2020	
Extraordinary income	176	15,356	
Extraordinary expenses	-5,556	-26,950	
Extraordinary Surplus/(Deficit)	-5,379	-11,594	

# **3 NOTES TO THE STATEMENT OF FINANCIAL POSITION**

#### **3.1 CASH AND EQUIVALENTS**

Cash and cash equivalents	1,027,493	827,624
Cash in the field	76,962	69,578
Cash at headquarters	615,889	534,988
Short-term deposits	334,642	223,058
	2021	2020
		in thousands of e

In thousands of  $\in$ 

In thousands of  $\in$ 

In thousands of €

MSF considers short-term deposits, cash at headquarters and cash in the field as cash and cash equivalents. Amounts are valued at fair value with any resulting gains or losses recognised in the Statement of Financial Activities.

#### **3.2 INVENTORIES**

Inventories	72,311	-3,721	68,590	70,921
Other inventories	724	-	724	1,007
Medical and non-medical relief goods	71,587	-3,721	67,866	69,914
	Gross value	Provision	2021	2020
				in thousands of e

Inventories held at headquarters and by satellites are recorded at the weighted average of the purchase price, which is below the selling price. All goods and materials present in the field are recognised as expenses when transferred from the headquarters and satellites to the field, or when bought locally, because of the fast turnover and their non-commercial destination. Appropriate inventory provisions are recorded based on stock usage, expiry date and any damage.

#### **3.3 GRANTS RECEIVABLE**

	Current Non-current					
	2021	2020	2021	2020	2021	2020
Grants receivable from private donors	41,215	22,160	6,305	2,473	47,520	24,633
Grants receivable from public institutions	11,145	6,899	999	1,852	12,144	8,751
Grants receivable	52,360	29,058	7,304	4,325	59,664	33,384

Grants receivable correspond to funds owed to MSF by third parties according to a formal agreement. They result from the differences between the total amount of the grants and the funds received for each of these agreements.

#### **3.4 CONTRIBUTIONS RECEIVABLE**

At 31 December 2021, the outstanding amount represents 41,884 thousand euros (2020: 49,968 thousand euros) and is expected to be received within the following year.

Contributions receivable include donations sent by donors before year-end for which the corresponding cash has been collected by MSF in the month following year-end. They are accounted for at their cost net of impairment.

There is no provision for contributions receivable stated at 31 December 2021.

In thousands of €

#### **3.5 OTHER RECEIVABLES**

Other receivables mainly relate to property received from legacies and bequests not yet sold, as well as to services provided and goods sold to other organisations.

						choustands of c	
	Current		Non-current	:	Total		
	2021	2020	2021	2020	2021	2020	
Services provided to other organisations	11,115	6,381	-	-	11,115	6,381	
Legacies receivable	118,029	97,976	-	-	118,029	97,976	
Other receivables	17,154	17,628	35	1,931	17,198	19,559	
Total gross value	146,297	121,985	35	1,931	146,333	123,916	
Provision	-29	-154	-	-	-29	-154	
Total net value other receivables	146,268	121,831	35	1,931	146,304	123,762	

#### **3.6 FINANCIAL ASSETS**

Financial assets	70,655	-87	70,568	52,757
Other financial assets	12,264	-87	12,177	12,037
Long-term investments	58,391	-	58,391	40,720
	Gross value	Provision	2021	2020
				In thousands of $ otin$

Financial assets are stated at acquisition cost less impairment. Changes in the value of long-term investments are recorded in the Statement of Financial Position.

#### 3.7 INTANGIBLE ASSETS, PROPERTY, PLANT AND EQUIPMENT

Intangible assets are mainly composed of software and licences. Property, plant and equipment (PPE) are mainly composed of the head offices of some entities.

In thousands of €

	Net value 2020	Additions	Disposals	Depreciation and amortisation	Foreign exchange gain / loss	Reclass- ification	Net value 2021
Intangible assets	21,993	7,307	-273	-6,511	381	7	22,904
Land	82,873	-	-	-	1,284	-	84,156
Buildings	120,818	5,838	-	-9,204	2,534	4,782	124,768
Tangible fixed assets under construction	17,986	17,341	-	-	1,294	-7,300	29,321
Fixtures	21,434	-	-14	-2,144	3	2,636	21,916
Furniture	2,353	219	-12	-778	41	19	1,841
Computers	6,220	3,216	-1,029	-2,141	223	153	6,643
Machinery and equipment	791	263	-3	-300	4	71	826
Other tangible assets	1,326	1,982	-391	-1,125	7	-459	1,341
Property, plant and equipment	253,800	28,859	-1,448	-15,692	5,389	-96	270,812
Total intangible assets and PPE	275,793	36,166	-1,721	-22,203	5,770	-89	293,716

In thousands of €

	Net value 2019	Additions	Disposals	Depreciation and amortisation	Foreign exchange gain / loss	Reclass- ification	Net value 2020
Intangible assets	23,859	6,571	-151	-6,920	-279	-1,086	21,993
Land	85,896	-	-1,625	-	-1,398	-	82,873
Buildings	128,452	4,278	-6,350	-3,903	-2,670	1,012	120,818
Tangible fixed assets under construction	6,294	11,910	-167	-	-52	-	17,986
Fixtures	23,211	725	-5	-2,431	-87	21	21,434
Furniture	3,189	117	-8	-870	-79	4	2,353
Computers	5,339	2,948	-510	-2,455	-212	1,110	6,220
Machinery and equipment	2,168	120	-108	-386	5	-1,008	791
Other tangible assets	1,335	2,113	-161	-2,234	-14	287	1,326
Property, plant and equipment	255,883	22,210	-8,933	-12,280	-4,506	1,426	253,800
Total intangible assets and PPE	279,741	28,781	-9,084	-19,201	-4,785	340	275,793

The intangible assets, property, plant and equipment held by MSF are capitalised when they are held to be used for the activity, or for administrative purposes, and when they are expected to be used over more than one year.

Intangible assets are recorded at cost (or historical value), net of accumulated amortisation and impairment losses. They are amortised on a straight-line basis over their estimated useful lives.

Property, plant and equipment are recorded at their acquisition cost, including incidental expenses. They are depreciated using the straight-line method over their estimated useful lives, using the component approach. Land is not depreciated.

All assets are depreciated following the linear method. The depreciation length varies according to the type of asset and depending on the country:

- 2 to 10 years for the intangible assets,
- 20 to 50 years for the buildings,
- 5 to 15 years for the fixtures,
- 3 to 25 years for the furniture,
- 2 to 15 years for the computers
- 3 to 5 years for machinery & equipment, and
- 3 to 10 years for other tangible assets.

The acquisition cost of equipments used in the field for programme purposes, such as vehicles and medical and communication equipment, is expensed upon shipment to the field, or upon purchase if purchased locally. This can be justified due to the instability of the contexts in which MSF operates and the difficulty in determining, in a reliable way, their useful life and residual value. When an MSF section leaves a country, the remaining equipment is generally donated to the Ministry of Health of the country or another non-governmental organisation still present in the country, and thus does not generate any future economic benefit for MSF.

Assets acquired under long-term finance leases are capitalised and recorded in the Statement of Financial Position. They are depreciated over the estimated useful lives of the assets. The associated obligations are included in financial debts.

MSF owned  $\in$  238 million worth of buildings (including those under construction) and land at 31 December 2021. Such assets aim to optimise the running costs of the organisation (lowering rental costs), diversify the reserves, and therefore mitigate the monetary, foreign exchange and bank default risks.

Among the tangible assets at 31 December 2021, the net value of the capitalised leased assets stands at  $\notin$  75,000, and of capitalised lease obligations at  $\notin$  17,000 (2020:  $\notin$  173,000 and  $\notin$  467,000, respectively). The total reimbursements for the current year amount to zero euros, and the rent expenses also amount to zero euros.

For the details on Capitalised lease obligations, refer to Note 3.11 - Financial debts.

In thousands of €

In thousands of €

In thousands of €

#### **3.8 DEFERRED INCOME**

	Current		Non-current		Total	
	2021	2020	2021	2020	2021	2020
Deferred income on public institutional grants	9,056	2,168	999	1,852	10,055	4,020
Deferred income on private grants	27,261	15,917	20,572	2,088	47,833	18,005
Other deferred income	595	2,598	-	-	595	2,598
Gross value of investment subsidies	6,332	6,626	58	60	6,390	6,686
Deferred income	43,244	27,310	21,629	4,000	64,872	31,309

Deferred income is the unspent restricted income received from public institutional and private grants that will be used in future years. These outstanding granted amounts at the accounting closure are recognised in the balance sheet. They are disclosed under short-term liabilities for those that will be spent in less than one year, and long-term liabilities for those exceeding 12 months after the accounting year end.

#### 3.9 ACCOUNTS PAYABLE AND ACCRUED EXPENSES

The details of the accounts payable and accrued expenses, including short-term and long-term split, are disclosed below:

	Current		Non-current		Total	
	2021	2020	2021	2020	2021	2020
Accounts payable and accruals	91,275	76,299	277	136	91,552	76,435
Employee benefits	55,335	54,719	140	130	55,475	54,848
Accrued taxes	12,066	11,845	-	18	12,066	11,863
Public institutional grants payable	116	121	-	-	116	121
Private grants payable	2,156	2,150	-	-	2,156	2,150
Other liabilities	32,067	27,206	14,789	15,100	46,856	42,306
Accounts payable and accrued expenses	193,015	172,340	15,206	15,384	208,221	187,724

Accounts payable and accrued expenses are composed of amounts owed to suppliers, employees and tax authorities, and of grants payable to external organisations.

Trade accounts payable to suppliers are recorded on an invoice basis when the invoices are received by the time of preparation of the financial statements. Accrued expenses are valued at the best estimate if no invoice is received later. Grants payable and other debts are accounted for at their par value.

#### **3.10 PENSION PLANS**

Economical benefit / economical obligation and pension benefit expenses	Contributions concerning the period	Pension benefit expenses (within personnel expenses)		Capital ratio	
	2021	2021	2020	2021	2020
Pension institutions with surplus	5,446	4,920	4,720	111%	111%
TOTAL	5,446	4,920	4,720	111%	111%

The nature of pension plans for headquarters and international employees depends on the normal custom for the contracting country of the employee. Pension obligations are usually covered by a plan with an independent organisation. Contributions to a plan are recognised as an expense in the Statement of Financial Activities in the year in which they are incurred. MSF International and MSF Switzerland employees benefit from a scheme covering retirement, invalidity pension and death, according to the provisions of the Swiss Federal Law for occupational retirement (LOB). The occupational benefits are provided by a collective foundation, Profond, according to a benefit plan: investment yield has no impact on premiums; the employer does not guarantee the benefit amount. The Plan is funded by the contributions of MSF International and the employees. The plan covers the usual occupational benefits: retirement and invalidity pension, and death benefits. Risks are insured by the collective Foundation.

The surplus is not recognised in the Statement of Financial Position, in compliance with Swiss GAAP FER/RPC.

#### **3.11 FINANCIAL DEBTS**

		In thousands of $ otin$
	2021	2020
Current borrowings and loans	6,086	5,930
Current capitalised lease obligation	484	467
Financial debts - Current	6,570	6,396
Non-current borrowings and loans	41,024	46,123
Non-current capitalised lease obligation	3,033	3,500
Financial debts - Non-current	44,058	49,623

Financial debts are recorded at par value. External borrowings and loans have been used to finance the building purchases and are not capitalised in the tangible assets.

#### 3.12 PROVISIONS

	2020	Additional provisions	Amounts used	Unused amounts reversed	Foreign exchange gain/loss	Reclass- ification	2021
Lawsuit contingency provision	7,627	8,886	-1,424	-353	3	-	14,738
Tax provision	6,629	7,886	-4,276	-1,380	228	-	9,086
Staff retirement plan provision	3,403	821	-645	-	84	-27	3,636
Project closure planned at year end provision	6,522	13,303	-8,551	-297	83	-	11,061
Other provisions	9,819	3,694	-1,547	-3,725	19	-	8,260
Total provisions - Current	34,000	34,589	-16,443	-5,755	417	-27	46,781
Lawsuit contingency provision	189	620	-54	-	-	-	755
Tax provision	13,528	5,351	-	-609	178	-	18,448
Staff retirement plan provision	472	312	-151	-7	-10	27	642
Project closure planned at year end provision	-	-	-	-	-	-	-
Other provisions	344	4	-	-29	25	-	345
Total provisions - Non-current	14,533	6,287	-205	-645	193	27	20,190

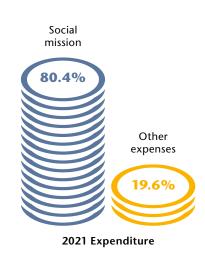
	2019	Additional provisions	Amounts used	Unused amounts reversed	Foreign exchange gain/loss	Reclass- ification	2020
Lawsuit contingency provision	6,175	2,233	-167	-1,024	-	410	7,627
Tax provision	4,341	6,936	-718	-3,946	15	-	6,629
Staff retirement plan provision	3,305	466	-335	-40	6	-	3,403
Project closure planned at year end provision	6,200	5,769	-2,435	-3,656	7	637	6,522
Other provisions	4,789	7,043	-970	-629	-4	-410	9,819
Total provisions - Current	24,811	22,447	-4,624	-9,294	23	637	34,000
Lawsuit contingency provision	72	132	-15	-	-	-	189
Tax provision	5,250	11,084	-	-742	-2,065	-	13,528
Staff retirement plan provision	467	130	-	-107	-18	-	472
Project closure planned at year end provision	629	-	-	-	9	-637	-
Other provisions	194	180	-	-	-29	-	344
Total provisions - Non-current	6,612	11,526	-15	-849	-2,103	-637	14,533

Provisions are valued at best estimate when MSF has a legal or constructive obligation as the result of a past event, and if it is probable that an outflow of assets will be required to settle the provision. Changes in provisions are recognised in the Statement of Financial Activities.

# **4 RATIOS AND SECTORIAL INFORMATION**

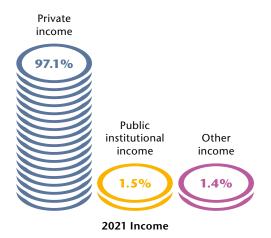
#### 4.1 RATIOS 4.1.1 OPERATIONAL RATIOS

	2021	2020
Programme	64.4%	64.3%
Programme support	12.1%	12.1%
Awareness-raising and Access Campaign	2.4%	2.5%
Other humanitarian activities	1.5%	1.6%
Social mission	80.4%	80.5%
Fundraising	15.1%	14.9%
Management and general administration	4.4%	4.6%
Other expenses	19.6%	19.5%
Expenditure	100.0%	100.0%



4.1.2 FUNDING SOURCES

Other income	1.4% <b>100.0%</b>	1.4%
Public institutional income	1.5%	1.4%
Private income	97.1%	97.2%
	2021	2020



Funds coming from non-public institutional sources represented 98.5% of MSF total income in 2021 (2020: 98.6%). 7 million individual donors and private funders worldwide made this possible.

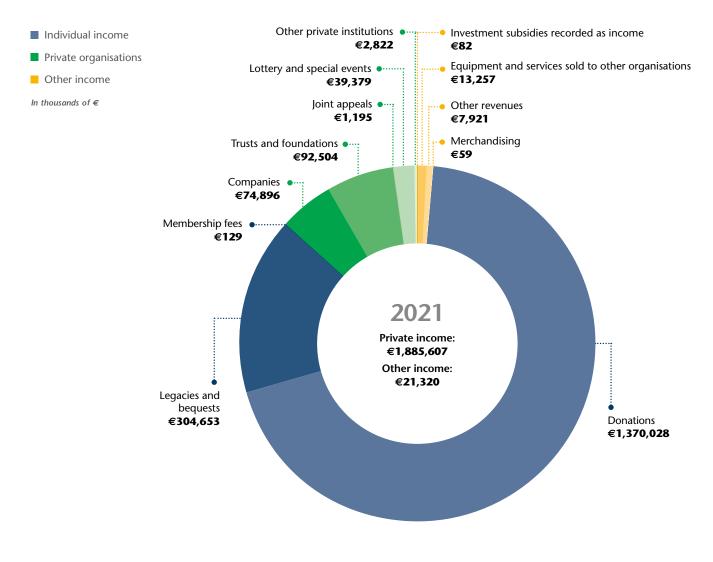
#### 4.2 PRIVATE AND OTHER OPERATING INCOME 4.2.1 PRIVATE AND OTHER OPERATING INCOME BY OFFICE

In thousands of €

	Income from individuals	Donations from private institutions	Private income	Other income	Total	
					2021	2020
MSF Australia	54,486	9,295	63,781	18	63,798	58,749
MSF Austria	24,712	2,723	27,434	29	27,463	31,141
MSF Belgium	59,099	4,299	63,398	13,869	77,267	65,281
MSF Brazil	48,685	137	48,821	-	48,822	49,904
MSF Canada	53,603	5,022	58,624	30	58,654	50,731
MSF Colombia	554	-	554	-	554	435
MSF Czech Republic	5,494	-	5,494	120	5,615	6,053
MSF Denmark	25,099	4,964	30,063	207	30,270	24,009
MSF Finland	2,797	140	2,937	-	2,937	1,682
MSF France	79,720	9,093	88,812	4,615	93,427	103,256
MSF Germany	186,425	23,399	209,823	700	210,523	237,677
MSF Greece	2,236	650	2,886	20	2,905	3,358
MSF Hong Kong	41,214	3,482	44,696	1	44,698	46,781
MSF India	167	333	499	-	499	230
MSF Ireland	7,653	373	8,026	-	8,026	7,865
MSF Italy	67,735	3,657	71,392	7	71,399	70,736
MSF Japan	80,385	5,669	86,054	24	86,078	106,610
MSF Republic of Korea	24,059	1,247	25,305	-	25,305	17,945
MSF LAT	6,722	154	6,875	1	6,876	7,454
MSF Luxembourg	7,316	681	7,997	-	7,997	6,611
MSF Mexico	261	257	518	3	521	1,596
MSF Netherlands	58,537	21,667	80,204	219	80,423	75,966
MSF New Zealand	2,922	339	3,261	-	3,261	-
MSF Norway	46,082	1,946	48,028	696	48,724	44,979
MSF Poland	-	-	-	-	-	-
MSF South Africa	1,653	559	2,212	1	2,213	3,033
MSF Spain	102,983	4,961	107,945	254	108,199	111,695
MSF Sweden	49,799	6,879	56,678	63	56,741	63,683
MSF Switzerland	88,013	38,327	126,340	298	126,638	124,347
MSF Taiwan	4,848	99	4,947	-	4,947	3,708
MSF United Kingdom	44,344	29,492	73,836	146	73,982	76,867
MSF United States	496,239	30,832	527,070	-	527,071	471,881
MSF Uruguay	970	124	1,095	-	1,095	992
2021	1,674,811	210,796	1,885,607	21,320	1,906,927	1,875,255
2020	1,598,791	249,292	1,848,083	27,172	1,875,255	

32 Médecins Sans Frontières

#### **4.2.2 INCOME BY SOURCE**



This illustration does not disclose the income from public institutions and the income resulting from exceptional activities.

## **5 OTHER INFORMATION**

#### 5.1 OFF-BALANCE SHEET COMMITMENTS

5.1 OFF-BALANCE SHEET COMMITMENTS		In thousands of $ otin$	
	2021	2020	
Guarantees given	9,448	9,020	
Rental contracts for office buildings	21,506	27,020	
Other off-balance sheet commitments given	11,245	7,380	
DNDi	8,000	12,000	
Other off-balance sheet commitments	50,199	55,420	

MSF participated in the establishment of the Drugs for Neglected Diseases initiative (DNDi) with six other organisations: five public sector institutions - the Oswaldo Cruz Foundation from Brazil, the Indian Council for Medical Research, the Kenya Medical Research Institute, the Ministry of Health of Malaysia and France's Pasteur Institute - and one international research organisation, the Special Programme for Research and Training in Tropical Diseases (TDR), which is a permanent observer to the initiative.

DNDi became a legal entity in July 2003 and MSF was one of the founding partners. MSF's objective in its involvement in the creation of DNDi was to help create a research and development initiative for neglected diseases, which in time would be self-financing and in a position to work independently of MSF. In 2018, the IGA decided to support DNDi to the level of  $\in$ 4 million per year until 2023.

#### **5.2 CONTINGENT ASSETS AND LIABILITIES**

Contingent assets (assets where no sufficient reliable estimate is possible) in MSF mainly consist of legacies and bequests expected at year end but not yet legally transferred. Their best estimate value is €21.033 million in 2021 and €14.510 million in 2020.

#### **5.3 SUBSEQUENT EVENTS**

There are no subsequent events to report.

### 5.4 STAFF FIGURES 5.4.1 FULL-TIME EQUIVALENTS IN THE FIELD

	In full-time equivalents	
	2021	2020
International programme staff	3,710	3,377
Locally hired programme staff	37,879	37,637
Programmes	41,589	41,014
International programme support	26	32
Locally hired programme support	256	126
Programme support	282	159
Total field positions	41,871	41,173

### **5.4.2 FULL-TIME EQUIVALENTS IN HEADQUARTERS**

	2021	2020
Social mission	2,203	2,128
Fundraising	1,096	1,043
Management and general administration	727	698
Overhead	251	219
Employees	4,277	4,088
Social mission	21	27
Fundraising	10	7
Management and general administration	23	13
Volunteers	55	47

Note: For volunteers at headquarters, the average number of people is taken into account when full-time equivalents are not available.

### **5.4.3 INTERNATIONAL DEPARTURES TO THE FIELD**

	2021	2020
Medical pool	1,662	1,386
Nurse and other paramedical pool	1,654	1,550
Non-medical pool	3,486	3,056
International departures (full year)	6,802	5,992
First-time departures (full year)	1,241	1,014

#### **5.4.4 HEADQUARTERS REMUNERATION POLICIES**

The gross salaries presented below are based on the policies of the different MSF entities. The salaries disclosed here exclude remuneration of interns, and are equal to one full-time equivalent for the corresponding position. They are presented in local currency and depend on the cost of living in the countries where the entities are established.

### 5.4.4.1 HIGHEST AND LOWEST SALARY BY ENTITY

	Currency	Highest salary	Position	Lowest salary	Wage Ratio
MSF Australia	Australian Dollar	205,962	General Director	66,457	3.1
MSF Austria	Euro	84,041	General Director	30,059	2.8
MSF Belgium	Euro	113,789	General Director	31,566	3.6
MSF Brazil	Brazilian Real	317,383	General Director	43,111	7.4
MSF Canada	Canadian Dollar	158,084	General Director	41,423	3.8
MSF Colombia	Coéombian Peso	52,598,250	Head of Communication	11,536,000	4.6
MSF Czech Republic	Czech Koruny	774,466	General Director	387,325	2.0
MSF Denmark	Danish Krone	835,797	General Director	278,600	3.0
MSF Eastern Africa	Kenyan Shilling	8,843,631	General Director	635,040	13.9
MSF Epicentre	Euro	87,671	General Director	29,008	3.0
MSF Finland	Euro	72,586	Country Director	24,624	2.9
MSF Fondation	Euro	79,246	Research Director	54,686	1.4
MSF France	Euro	143,934	President	27,764	5.2
MSF Germany	Euro	101,504	General Director	30,940	3.3
MSF Greece	Euro	47,240	General Director	13,115	3.6
MSF Holland	Euro	129,898	General Director	37,532	3.5
MSF Hong Kong	Hong Kong Dollar	1,052,580	General Director	203,880	5.2
MSF India	Indian Rupee	4,498,368	General Director	215,100	20.9
MSF International	Euro	173,592	Secretary General	78,204	2.2
MSF Ireland	Euro	80,889	General Director	31,164	2.6
MSF Italy	Euro	73,038	General Director	22,876	3.2
MSF Japan	Yen	13,144,500	Director of Human Resources	4,463,200	2.9
MSF LAT	Argentine Peso	4,441,363	General Director	986,118	4.5
MSF Logistique	Euro	72,618	General Director	27,638	2.6
MSF Luxembourg	Euro	76,784	General Director	36,852	2.1
MSF Mexico	Mexican Peso	1,726,280	General Director	142,926	12.1
MSF New Zealand	New Zealand Dollar	111,853	Fundraising Project Manager	66,457	1.7
MSF Norway	Norwegian Krone	924,765	General Director	324,800	2.8
MSF Poland	Zloty	266,140	General Director	125,735	2.1
MSF South Africa	Rand	1,185,724	General Director	174,419	6.8
MSF South Korea	Won	123,796,812	General Director	28,831,500	4.3
MSF Spain	Euro	74,570	President	22,231	3.4
MSF Supply	Euro	95,132	General Director	33,844	2.8
MSF Sweden	Swedish Krona	806,064	General Director	275,184	2.9
MSF Switzerland	Swiss Franc	172,924	Director of Operation	57,686	3.0
MSF Taiwan	New Taiwan Dollar	1,766,208	General Director	547,560	3.2
MSF UK	Pound Sterling	87,523	General Director	25,832	3.4
MSF Uruguay	Uruguayan Peso	1,468,676	Fundraising Coordinator	684,876	2.1
MSF USA	US Dollar	246,100	General Director	51,215	4.8
Shared IT Services	Euro	70,948	General Director	15,344	4.6

### **5.4.4.2 REMUNERATION OF INTERNATIONAL DIRECTORS AND MANAGERS**

		in thousands of e
	2021	2020
International President	166	158
Other International Board members	359	287
Executive Management - Secretary General & Executive Directors	341	369

In thousands of  $\neq$ 

# FINANCES BY COUNTRY

Humanitarian affairs officer Julie Melichar, on board the Geo Barents, talking to a survivor. © Pablo Garrigos/MSF SU

## AFGHANISTAN

### **EXPENSES**

Field-related expenses	41,624,422
Indirect supply costs	2,148,783
Programmes	39,475,639
Others	666,727
Taxes	89,265
Bank fees and financial expenses	38,248
Depreciation and amortisation	3,376,746
Grants to external partners	311,184
Communications	382,401
Professional services	274,798
Logistics and sanitation	1,945,225
Office expenses	1,834,049
Travel and transportation	7,023,707
Medical and nutrition	6,871,633
Personnel costs	16,661,656
	In €

### **FUNDING**

	In €
Private restricted income	-
Private and other unrestricted income	41,624,422
Private and other income	41,624,422
Public institutional income	-
Funding of field-related costs	41,624,422

### **STAFF INFORMATION**

In fu	In full-time equivalents	
Locally hired staff	2,246	
International staff	97	
Field positions	2,343	

## ANGOLA

### **EXPENSES**

Field-related expenses	520,076
Indirect supply costs	2,084
Programmes	517,993
Others	1,218
Taxes	93
Bank fees and financial expenses	497
Depreciation and amortisation	349
Grants to external partners	314
Communications	37,215
Professional services	26,154
Logistics and sanitation	6,631
Office expenses	68,317
Travel and transportation	86,909
Medical and nutrition	12,701
Personnel costs	277,595
	In €

### **FUNDING**

	ln €
Private restricted income	-
Private and other unrestricted income	520,076
Private and other income	520,076
Public institutional income	-
Funding of field-related costs	520,076

In ful	n full-time equivalents	
Locally hired staff	-	
International staff	4	
Field positions	4	

## ARMENIA

### **EXPENSES**

	In €
Personnel costs	375,985
Medical and nutrition	29,655
Travel and transportation	32,283
Office expenses	76,389
Logistics and sanitation	27,028
Professional services	5,890
Communications	17,323
Grants to external partners	70,230
Depreciation and amortisation	246
Bank fees and financial expenses	731
Taxes	7,597
Others	9,478
Programmes	652,836
Indirect supply costs	1,308
Field-related expenses	654,143

#### FUNDING

	In €
Private restricted income	-
Private and other unrestricted income	654,143
Private and other income	654,143
Public institutional income	-
Funding of field-related costs	654,143

### **STAFF INFORMATION**

In fu	ull-time equivalents
Locally hired staff	7
International staff	4
Field positions	11

## BALKANS

### **EXPENSES**

Field-related expenses	551,327
Indirect supply costs	-
Programmes	551,327
Others	-451
Taxes	584
Bank fees and financial expenses	2,276
Depreciation and amortisation	-
Grants to external partners	-
Communications	10,465
Professional services	26,645
Logistics and sanitation	6,430
Office expenses	81,079
Travel and transportation	46,640
Medical and nutrition	20,213
Personnel costs	357,446
	In €

### **FUNDING**

	ln €
Private restricted income	-
Private and other unrestricted income	551,327
Private and other income	551,327
Public institutional income	-
Funding of field-related costs	551,327

In ful	l-time equivalents
Locally hired staff	9
International staff	4
Field positions	13

### BANGLADESH

### **EXPENSES**

Field related expenses	30,924,321
Indirect supply costs	530,012
Programmes	30,394,309
Others	363,284
Taxes	6,474
Bank fees and financial expenses	4,995
Depreciation and amortisation	23,251
Grants to external partners	
Communications	223,682
Professional services	391,462
Logistics and sanitation	1,634,041
Office expenses	1,348,272
Travel and transportation	1,798,535
Medical and nutrition	5,883,678
Personnel costs	18,716,635
	ln €

### FUNDING

Funding of field-related costs	30,924,321
Public institutional income	2,023,515
International Humanitarian Assistance Department of Foreign Affairs, Trade and Development (DFATD-IHA) - Canada	2,023,515
Private and other income	28,900,806
Private and other unrestricted income	28,900,806
Private restricted income	-
	In €

### **STAFF INFORMATION**

Field positions	2,013
International staff	82
Locally hired staff	1,931
In fu	ll-time equivalents

## BELARUS

### **EXPENSES**

	In €
Personnel costs	620,038
Medical and nutrition	491,050
Travel and transportation	106,834
Office expenses	83,653
Logistics and sanitation	54,989
Professional services	48,753
Communications	27,928
Grants to external partners	
Depreciation and amortisation	8,234
Bank fees and financial expenses	2,204
Taxes	28
Others	13,303
Programmes	1,457,015
Indirect supply costs	
Field related expenses	1,457,015

### **FUNDING**

	In €
Private restricted income	-
Private and other unrestricted income	1,457,015
Private and other income	1,457,015
Public institutional income	-
Funding of field-related costs	1,457,015

In ful	I-time equivalents
Locally hired staff	36
International staff	5
Field positions	42

## BELGIUM

### **EXPENSES**

	In €
Personnel costs	2,605,745
Medical and nutrition	95,297
Travel and transportation	33,478
Office expenses	555,364
Logistics and sanitation	22,762
Professional services	128,128
Communications	16,363
Grants to external partners	214,035
Depreciation and amortisation	1,332
Bank fees and financial expenses	174
Taxes	11,506
Others	104,061
Programmes	3,788,245
Indirect supply costs	16,280
Field-related expenses	3,804,525

#### FUNDING

	ln €
Private restricted income	-
Private and other unrestricted income	3,804,525
Private and other income	3,804,525
Public institutional income	-
Funding of field-related costs	3,804,525

### **STAFF INFORMATION**

In ful	I-time equivalents
Locally hired staff	37
International staff	1
Field positions	38

## BOLIVIA

### **EXPENSES**

	In €
Personnel costs	368,315
Medical and nutrition	131,290
Travel and transportation	76,287
Office expenses	80,399
Logistics and sanitation	13,679
Professional services	199,666
Communications	17,874
Grants to external partners	424
Depreciation and amortisation	
Bank fees and financial expenses	124
Taxes	631
Others	5,979
Programmes	894,668
Indirect supply costs	1,057
Field related expenses	895,725

### **FUNDING**

Public institutional income	-
Private and other income	895,725
Private and other unrestricted income	895,725
Private restricted income	-
	ln €

Locally hired staff	. 16
International staff	3
Field positions	19

### BRAZIL

### **EXPENSES**

Field related expenses	4,046,349
Indirect supply costs	120,718
Programmes	3,925,631
Others	84,907
Taxes	3,962
Bank fees and financial expenses	2,778
Depreciation and amortisation	1,332
Grants to external partners	424,952
Communications	65,395
Professional services	204,990
Logistics and sanitation	125,441
Office expenses	419,767
Travel and transportation	526,941
Medical and nutrition	794,487
Personnel costs	2,120,583
	ln €

#### FUNDING

	In €
Private restricted income	-
Private and other unrestricted income	4,046,349
Private and other income	4,046,349
Public institutional income	-
Funding of field-related costs	4,046,349

### **STAFF INFORMATION**

	In full-time equivalents
Locally hired staff	37
International staff	16
Field positions	53

## **BURKINA FASO**

### **EXPENSES**

Field related expenses	22,607,048
Indirect supply costs	427,607
Programmes	22,179,440
Others	127,181
Taxes	29,530
Bank fees and financial expenses	38,372
Depreciation and amortisation	12,658
Grants to external partners	14,366
Communications	628,786
Professional services	93,306
Logistics and sanitation	1,628,417
Office expenses	2,034,751
Travel and transportation	2,615,982
Medical and nutrition	3,233,033
Personnel costs	11,723,058
	In €

### **FUNDING**

Funding of field-related costs	22,607,048
Public institutional income	1,600
Municipalities and regional councils - Switzerland	1,600
Private and other income	22,605,448
Private and other unrestricted income	22,605,448
Private restricted income	-
	ln €

	In full-time equivalents
Locally hired staff	948
International staff	89
Field positions	1,038

## BURUNDI

### **EXPENSES**

	In €
Personnel costs	3,413,439
Medical and nutrition	1,173,389
Travel and transportation	670,674
Office expenses	515,915
Logistics and sanitation	356,747
Professional services	130,154
Communications	123,752
Grants to external partners	50,441
Depreciation and amortisation	3,998
Bank fees and financial expenses	15,162
Taxes	12,252
Others	294,825
Programmes	6,760,748
Indirect supply costs	254,753
Field related expenses	7,015,501

### **FUNDING**

	ln €
Private restricted income	-
Private and other unrestricted income	7,015,501
Private and other income	7,015,501
Public institutional income	-
Funding of field-related costs	7,015,501

### **STAFF INFORMATION**

In ful	I-time equivalents
Locally hired staff	199
International staff	25
Field positions	224

## CAMBODIA

### **EXPENSES**

Indirect supply costs	23,243
Programmes	1,039,826
	7,250
Others	
Taxes	1,152
Bank fees and financial expenses	990
Depreciation and amortisation	
Grants to external partners	7,871
Communications	6,993
Professional services	16,887
Logistics and sanitation	1,567
Office expenses	94,707
Travel and transportation	68,779
Medical and nutrition	255,734
Personnel costs	577,896

### FUNDING

	ln €
Private restricted income	-
Private and other unrestricted income	1,063,069
Private and other income	1,063,069
Public institutional income	-
Funding of field-related costs	1,063,069

	In full-time equivalents
Locally hired staff	33
International staff	4
Field positions	37

### **CAMEROON**

### **EXPENSES**

	In €
Personnel costs	7,572,595
Medical and nutrition	3,743,145
Travel and transportation	1,535,817
Office expenses	1,452,666
Logistics and sanitation	1,092,169
Professional services	357,599
Communications	462,980
Grants to external partners	344,398
Depreciation and amortisation	10,094
Bank fees and financial expenses	39,841
Taxes	24,389
Others	304,543
Programmes	16,940,236
Indirect supply costs	252,779
Field related expenses	17,193,015

### FUNDING

Funding of field-related costs	17,193,015
Public institutional income	315,322
Municipalities and regional councils - Switzerland	315,322
Private and other income	16,877,693
Private and other unrestricted income	16,877,693
Private restricted income	-
	ln €

### **STAFF INFORMATION**

	In full-time equivalents
Locally hired staff	455
International staff	65
Field positions	520

## CENTRAL AFRICAN REPUBLIC

### **EXPENSES**

	In €
Personnel costs	30,267,716
Medical and nutrition	12,730,836
Travel and transportation	13,008,446
Office expenses	5,066,678
Logistics and sanitation	3,724,164
Professional services	439,559
Communications	1,944,499
Grants to external partners	69,629
Depreciation and amortisation	1,870,082
Bank fees and financial expenses	101,209
Taxes	168,914
Others	582,874
Programmes	69,974,606
Indirect supply costs	2,608,321
Field related expenses	72,582,927

### **FUNDING**

Funding of field-related costs	72,582,927
Public institutional income	2,233,623
International Humanitarian Assistance Department of Foreign Affairs, Trade and Development (DFATD-IHA) - Canada	2,233,623
Private and other income	70,349,304
Private and other unrestricted income	70,349,304
Private restricted income	-
	ln €

	In full-time equivalents
Locally hired staff	2,773
International staff	276
Field positions	3,049

### CHAD

### **EXPENSES**

Field related expenses	16,757,498
Indirect supply costs	542,452
Programmes	16,215,047
Others	72,413
Taxes	4,065
Bank fees and financial expenses	35,314
Depreciation and amortisation	22,740
Grants to external partners	2,008
Communications	470,095
Professional services	35,046
Logistics and sanitation	1,729,052
Office expenses	1,339,315
Travel and transportation	3,208,648
Medical and nutrition	3,473,742
Personnel costs	5,822,608
	In €

### FUNDING

Funding of field-related costs	16,757,498
Public institutional income	29,004
Municipalities and regional councils - Switzerland	29,004
Private and other income	16,728,495
Private and other unrestricted income	16,728,495
Private restricted income	-
	In €

### **STAFF INFORMATION**

	In full-time equivalents
Locally hired staff	367
International staff	61
Field positions	428

## COLOMBIA

### **EXPENSES**

Field related expenses	2,032,129
Indirect supply costs	307
Programmes	2,031,822
Others	18,820
Taxes	8,622
Bank fees and financial expenses	2,671
Depreciation and amortisation	-
Grants to external partners	-
Communications	58,965
Professional services	32,678
Logistics and sanitation	59,535
Office expenses	169,626
Travel and transportation	183,208
Medical and nutrition	61,895
Personnel costs	1,473,442
	In €

### FUNDING

Funding of field-related costs	2,032,129
Public institutional income	674,505
International Humanitarian Assistance Department of Foreign Affairs, Trade and Development (DFATD-IHA) - Canada	674,505
Private and other income	1,357,624
Private and other unrestricted income	1,357,624
Private restricted income	-
	In €

	In full-time equivalents
Locally hired staff	68
International staff	9
Field positions	76

## **CÔTE D'IVOIRE**

### **EXPENSES**

	In €
Personnel costs	1,154,667
Medical and nutrition	546,157
Travel and transportation	340,122
Office expenses	393,935
Logistics and sanitation	62,980
Professional services	35,156
Communications	83,662
Grants to external partners	-
Depreciation and amortisation	-
Bank fees and financial expenses	445
Taxes	6,243
Others	15,679
Programmes	2,639,047
Indirect supply costs	75,004
Field related expenses	2,714,050

#### FUNDING

	ln €
Private restricted income	-
Private and other unrestricted income	2,714,050
Private and other income	2,714,050
Public institutional income	-
Funding of field-related costs	2,714,050

#### **STAFF INFORMATION**

In ful	I-time equivalents
Locally hired staff	73
International staff	10
Field positions	82

### DEMOCRATIC REPUBLIC OF CONGO

### **EXPENSES**

	In €
Personnel costs	42,328,552
Medical and nutrition	16,029,598
Travel and transportation	12,931,366
Office expenses	6,315,374
Logistics and sanitation	5,513,989
Professional services	460,674
Communications	2,544,656
Grants to external partners	466,342
Depreciation and amortisation	72,499
Bank fees and financial expenses	539,975
Taxes	125,664
Others	7,353,588
Programmes	94,682,279
Indirect supply costs	2,034,206
Field related expenses	96,716,485

### **FUNDING**

	In €
Private restricted income	-
Private and other unrestricted income	91,652,648
Private and other income	91,652,648
Swiss Agency for Development and Cooperation (DDC)	2,828,566
International Humanitarian Assistance Department of Foreign Affairs, Trade and Development (DFATD-IHA) - Canada	2,235,271
Public institutional income	5,063,837
Funding of field-related costs	96,716,485

Field positions	2,650
International staff	271
Locally hired staff	2,380
	In full-time equivalents

## EGYPT

### **EXPENSES**

	In €
Personnel costs	1,729,521
Medical and nutrition	511,191
Travel and transportation	121,701
Office expenses	371,407
Logistics and sanitation	58,466
Professional services	42,064
Communications	67,528
Grants to external partners	-
Depreciation and amortisation	1,332
Bank fees and financial expenses	660
Taxes	5,427
Others	74,727
Programmes	2,984,024
Indirect supply costs	1,187
Field related expenses	2,985,211

#### **FUNDING**

	In €
Private restricted income	-
Private and other unrestricted income	2,985,211
Private and other income	2,985,211
Public institutional income	-
Funding of field-related costs	2,985,211

### **STAFF INFORMATION**

In ful	Il-time equivalents
Locally hired staff	78
International staff	11
Field positions	89

## **EL SALVADOR**

### **EXPENSES**

	ln €
Personnel costs	1,184,746
Medical and nutrition	27,358
Travel and transportation	69,367
Office expenses	136,452
Logistics and sanitation	25,915
Professional services	47,995
Communications	36,369
Grants to external partners	-
Depreciation and amortisation	-
Bank fees and financial expenses	94
Taxes	528
Others	1,761
Programmes	1,530,585
Indirect supply costs	4,757
Field related expenses	1,535,342

### **FUNDING**

	In €
Private restricted income	-
Private and other unrestricted income	1,535,342
Private and other income	1,535,342
Public institutional income	-
Funding of field-related costs	1,535,342

In ful	I-time equivalents
Locally hired staff	56
International staff	6
Field positions	63

### ESWATINI\*

### **EXPENSES**

Field related expenses	3,788,515
Indirect supply costs	71,111
Programmes	3,717,404
Others	10,244
Taxes	965
Bank fees and financial expenses	4,763
Depreciation and amortisation	3,262
Grants to external partners	2,941
Communications	66,259
Professional services	28,752
Logistics and sanitation	47,427
Office expenses	310,841
Travel and transportation	304,030
Medical and nutrition	411,732
Personnel costs	2,526,188
	In €

### FUNDING

	In €
Private restricted income	-
Private and other unrestricted income	2,871,002
Private and other income	2,871,002
Swiss Agency for Development and Cooperation (DDC)	554,966
International Humanitarian Assistance Department of Foreign Affairs, Trade and Development (DFATD-IHA) - Canada	362,546
Public institutional income	917,513
Funding of field-related costs	3,788,515

### **STAFF INFORMATION**

In ful	In full-time equivalents	
Locally hired staff	113	
International staff	11	
Field positions	123	

\*Formerly Swaziland

### **ETHIOPIA**

### **EXPENSES**

Field related expenses	36,280,967
Indirect supply costs	838,497
Programmes	35,442,470
Others	376,850
Taxes	4,573
Bank fees and financial expenses	2,882
Depreciation and amortisation	27,368
Grants to external partners	10,333
Communications	1,046,172
Professional services	75,651
Logistics and sanitation	3,178,298
Office expenses	2,459,112
Travel and transportation	6,331,957
Medical and nutrition	6,100,107
Personnel costs	15,829,167
	In €

### FUNDING

	In €
Private restricted income	-
Private and other unrestricted income	36,280,967
Private and other income	36,280,967
Public institutional income	-
Funding of field-related costs	36,280,967

	In full-time equivalents
Locally hired staff	1,273
International staff	130
Field positions	1,403

## FRANCE

### **EXPENSES**

Field related expenses	5,100,585
Indirect supply costs	3,526
Programmes	5,097,059
Others	2,736
Taxes	-
Bank fees and financial expenses	353
Depreciation and amortisation	-
Grants to external partners	-
Communications	11,134
Professional services	68,119
Logistics and sanitation	177,868
Office expenses	616,910
Travel and transportation	64,725
Medical and nutrition	469,564
Personnel costs	3,685,650
	In €

### FUNDING

Funding of field-related costs	5,100,585
Public institutional income	1,049,044
Governments - Others - France	1,049,044
Private and other income	4,051,541
Private and other unrestricted income	4,051,541
Private restricted income	-
	ln €

### **STAFF INFORMATION**

In ful	I-time equivalents
Locally hired staff	-
International staff	45
Field positions	45

## GREECE

### **EXPENSES**

,514
,521
,993
,115
181
,190
,214
,846
,323
,163
,410
,118
,939
,184
,310

### FUNDING

Funding of field-related costs	10,381,514
Public institutional income	15,262
Municipalities and regional councils - Switzerland	15,262
Private and other income	10,366,252
Private and other unrestricted income	10,366,252
Private restricted income	-
	ln €

In fu	Ill-time equivalents
Locally hired staff	249
International staff	25
Field positions	274

## GUATEMALA

### **EXPENSES**

	In €
Personnel costs	673,969
Medical and nutrition	196,066
Travel and transportation	236,042
Office expenses	198,455
Logistics and sanitation	61,014
Professional services	10,602
Communications	17,116
Grants to external partners	1,517
Depreciation and amortisation	1,682
Bank fees and financial expenses	302
Taxes	537
Others	914
Programmes	1,398,216
Indirect supply costs	16,342
Field related expenses	1,414,558

### FUNDING

	In €
Private restricted income	-
Private and other unrestricted income	1,414,558
Private and other income	1,414,558
Public institutional income	-
Funding of field-related costs	1,414,558

### **STAFF INFORMATION**

In fu	Il-time equivalents
Locally hired staff	19
International staff	5
Field positions	24

## **GUINEA**

### **EXPENSES**

Field related expenses	9,274,630
Indirect supply costs	520,996
Programmes	8,753,634
Others	280,821
Taxes	8,860
Bank fees and financial expenses	3,437
Depreciation and amortisation	3,998
Grants to external partners	137,419
Communications	174,252
Professional services	48,214
Logistics and sanitation	600,300
Office expenses	761,207
Travel and transportation	1,198,977
Medical and nutrition	1,986,235
Personnel costs	3,549,914
	In €

### FUNDING

	ln €
Private restricted income	-
Private and other unrestricted income	9,274,630
Private and other income	9,274,630
Public institutional income	-
Funding of field-related costs	9,274,630

	In full-time equivalents
Locally hired staff	256
International staff	31
Field positions	287

## HAITI

### **EXPENSES**

Field related expenses	35,881,355
Indirect supply costs	1,211,734
Programmes	34,669,621
Others	470,360
Taxes	7,635
Bank fees and financial expenses	23,375
Depreciation and amortisation	28,582
Grants to external partners	146,939
Communications	482,992
Professional services	80,750
Logistics and sanitation	3,642,054
Office expenses	2,864,192
Travel and transportation	4,250,258
Medical and nutrition	4,862,558
Personnel costs	17,809,925
	In €

### FUNDING

Funding of field-related costs	35,881,355
Public institutional income	589,767
International Humanitarian Assistance Department of Foreign Affairs, Trade and Development (DFATD-IHA) - Canada	589,767
Private and other income	35,291,588
Private and other unrestricted income	35,291,588
Private restricted income	-
	In €

### **STAFF INFORMATION**

Field positions	1,487
International staff	94
Locally hired staff	1,393
	In full-time equivalents

## HONDURAS

### **EXPENSES**

Field related expenses	4,783,693
Indirect supply costs	52,297
Programmes	4,731,396
Others	6,944
Taxes	1,360
Bank fees and financial expenses	9,880
Depreciation and amortisation	5,826
Grants to external partners	5,254
Communications	63,324
Professional services	35,084
Logistics and sanitation	292,860
Office expenses	439,952
Travel and transportation	469,560
Medical and nutrition	526,244
Personnel costs	2,875,108
	In €

### FUNDING

	In €
Private restricted income	-
Private and other unrestricted income	4,344,345
Private and other income	4,344,345
Swiss Agency for Development and Cooperation (DDC)	300,607
Municipalities and regional councils - Switzerland	138,742
Public institutional income	439,348
Funding of field-related costs	4,783,693

	In full-time equivalents
Locally hired staff	176
International staff	12
Field positions	188

### INDIA

### **EXPENSES**

Field related expenses	14,829,833
Indirect supply costs	80,567
Programmes	14,749,266
Others	166,564
Taxes	622,417
Bank fees and financial expenses	3,883
Depreciation and amortisation	23,251
Grants to external partners	-
Communications	189,157
Professional services	836,396
Logistics and sanitation	521,618
Office expenses	959,717
Travel and transportation	870,243
Medical and nutrition	3,635,321
Personnel costs	6,920,699
	In €

### FUNDING

Funding of field-related costs	14,829,833
Public institutional income	662,984
International Drug Purchase Facility (UNITAID)	662,984
Private and other income	14,166,849
Private and other unrestricted income	14,166,849
Private restricted income	-
	ln €

### **STAFF INFORMATION**

In ful	I-time equivalents
Locally hired staff	657
International staff	28
Field positions	685

## INDONESIA

### **EXPENSES**

Field related expenses	1,148,661
Indirect supply costs	-
Programmes	1,148,661
Others	1,584
Taxes	913
Bank fees and financial expenses	780
Depreciation and amortisation	-
Grants to external partners	44,414
Communications	46,154
Professional services	44,915
Logistics and sanitation	21,322
Office expenses	139,886
Travel and transportation	18,954
Medical and nutrition	218,368
Personnel costs	611,371
	In €

### FUNDING

	ln €
Private restricted income	-
Private and other unrestricted income	1,148,661
Private and other income	1,148,661
Public institutional income	-
Funding of field-related costs	1,148,661

	In full-time equivalents
Locally hired staff	44
International staff	2
Field positions	46

## IRAN

### **EXPENSES**

Field related expenses	3,013,346
Indirect supply costs	159
Programmes	3,013,187
Others	70
Taxes	14
Bank fees and financial expenses	1,158
Depreciation and amortisation	-
Grants to external partners	-
Communications	18,112
Professional services	12,503
Logistics and sanitation	38,825
Office expenses	154,566
Travel and transportation	70,453
Medical and nutrition	219,362
Personnel costs	2,498,124
	In €

#### FUNDING

	In €
Private restricted income	-
Private and other unrestricted income	3,013,346
Private and other income	3,013,346
Public institutional income	-
Funding of field-related costs	3,013,346

### **STAFF INFORMATION**

In ful	I-time equivalents
Locally hired staff	95
International staff	11
Field positions	106

## IRAQ

### **EXPENSES**

Field related expenses	30,397,440
Indirect supply costs	433,510
Programmes	29,963,929
Others	676,206
Taxes	5,279
Bank fees and financial expenses	217,256
Depreciation and amortisation	27,372
Grants to external partners	13,652
Communications	425,315
Professional services	201,113
Logistics and sanitation	780,992
Office expenses	2,049,412
Travel and transportation	2,041,299
Medical and nutrition	7,796,260
Personnel costs	15,729,774
	ln €

### **FUNDING**

Funding of field-related costs	30,397,440
Public institutional income	9,249
Municipalities and regional councils - Switzerland	9,249
Private and other income	30,388,190
Private and other unrestricted income	30,388,190
Private restricted income	-
	ln €

In fu	Ill-time equivalents
Locally hired staff	873
International staff	104
Field positions	977

## ITALY

### **EXPENSES**

Field related expenses	2,176,828
Indirect supply costs	-
Programmes	2,176,828
Others	242,631
Taxes	3,432
Bank fees and financial expenses	328
Depreciation and amortisation	-
Grants to external partners	24,000
Communications	20,802
Professional services	53,572
Logistics and sanitation	49,148
Office expenses	183,274
Travel and transportation	114,093
Medical and nutrition	11,355
Personnel costs	1,474,193
	ln €

### FUNDING

	ln €
Private restricted income	-
Private and other unrestricted income	2,176,828
Private and other income	2,176,828
Public institutional income	-
Funding of field-related costs	2,176,828

### **STAFF INFORMATION**

In ful	I-time equivalents
Locally hired staff	26
International staff	-
Field positions	26

## JORDAN

### **EXPENSES**

Field related expenses	14,400,378
Indirect supply costs	677
Programmes	14,399,701
Others	65,197
Taxes	16,378
Bank fees and financial expenses	4,344
Depreciation and amortisation	4,117
Grants to external partners	7,389
Communications	77,780
Professional services	147,871
Logistics and sanitation	287,993
Office expenses	2,236,113
Travel and transportation	339,767
Medical and nutrition	2,394,601
Personnel costs	8,818,150
	In €

### FUNDING

	ln €
Private restricted income	-
Private and other unrestricted income	14,400,378
Private and other income	14,400,378
Public institutional income	-
Funding of field-related costs	14,400,378

	In full-time equivalents
Locally hired staff	75
International staff	244
Field positions	319

## KENYA

### **EXPENSES**

	In €
Personnel costs	13,323,690
Medical and nutrition	3,219,953
Travel and transportation	1,444,410
Office expenses	1,776,814
Logistics and sanitation	659,609
Professional services	323,819
Communications	402,419
Grants to external partners	234,377
Depreciation and amortisation	17,122
Bank fees and financial expenses	36,596
Taxes	13,994
Others	89,665
Programmes	21,542,470
Indirect supply costs	251,760
Field related expenses	21,794,230

### FUNDING

	In €
Private restricted income	-
Private and other unrestricted income	21,098,982
Private and other income	21,098,982
Swiss Agency for Development and Cooperation Department (DDC)	73,996
International Humanitarian Assistance Department of Foreign Affairs, Trade and Development (DFATD-IHA) - Canada	612,003
Municipalities and regional councils - Switzerland	9,249
Public institutional income	695,248
Funding of field-related costs	21,794,230

### **STAFF INFORMATION**

In	full-time equivalents
Locally hired staff	759
International staff	55
Field positions	815

## KYRGYZSTAN

### **EXPENSES**

	ln €
Personnel costs	1,028,899
Medical and nutrition	154,652
Travel and transportation	114,050
Office expenses	137,691
Logistics and sanitation	15,388
Professional services	144,114
Communications	19,775
Grants to external partners	1,720
Depreciation and amortisation	1,908
Bank fees and financial expenses	1,115
Taxes	1,016
Others	4,369
Programmes	1,624,697
Indirect supply costs	21,071
Field related expenses	1,645,768

### FUNDING

	In €
Private restricted income	-
Private and other unrestricted income	1,530,150
Private and other income	1,530,150
Swiss Agency for Development and Cooperation Department (DDC)	115,618
Public institutional income	115,618
Funding of field-related costs	1,645,768

	In full-time equivalents
Locally hired staff	67
International staff	5
Field positions	72

### LEBANON

### **EXPENSES**

Field related expenses	25,433,624
Indirect supply costs	309,733
Programmes	25,123,891
Others	1,182,989
Taxes	20,976
Bank fees and financial expenses	47,319
Depreciation and amortisation	14,541
Grants to external partners	13,147
Communications	236,225
Professional services	608,087
Logistics and sanitation	389,224
Office expenses	1,884,055
Travel and transportation	1,021,527
Medical and nutrition	4,761,158
Personnel costs	14,986,596
	In €

### FUNDING

Funding of field-related costs	25,433,624
Public institutional income	9,249
Municipalities and regional councils - France	9,249
Private and other income	25,424,374
Private and other unrestricted income	25,424,374
Private restricted income	-
	In €

### **STAFF INFORMATION**

In ful	I-time equivalents
Locally hired staff	529
International staff	57
Field positions	586

## LIBERIA

### **EXPENSES**

Field related expenses	8,479,139
Indirect supply costs	132,949
Programmes	8,346,190
Others	22,357
Taxes	328,020
Bank fees and financial expenses	26,022
Depreciation and amortisation	-
Grants to external partners	590
Communications	138,154
Professional services	20,656
Logistics and sanitation	162,546
Office expenses	617,615
Travel and transportation	680,483
Medical and nutrition	1,017,941
Personnel costs	5,331,805
	In €

### FUNDING

	ln €
Private restricted income	-
Private and other unrestricted income	8,479,139
Private and other income	8,479,139
Public institutional income	-
Funding of field-related costs	8,479,139

	In full-time equivalents
Locally hired staff	342
International staff	23
Field positions	365

## LIBYA

### **EXPENSES**

10,318 4,050 12,955 <b>9,394,363</b> <b>35,409</b>
4,050 12,955
4,050
10,318
4,117
-
178,072
136,388
413,731
882,888
498,749
1,628,520
5,624,575

### FUNDING

	In €
Private restricted income	-
Private and other unrestricted income	9,429,772
Private and other income	9,429,772
Public institutional income	-
Funding of field-related costs	9,429,772

### **STAFF INFORMATION**

In	ull-time equivalents
Locally hired staff	176
International staff	34
Field positions	210

## MADAGASCAR

### **EXPENSES**

Field related expenses	6,065,157
Indirect supply costs	110,168
Programmes	5,954,990
Others	4,871
Taxes	3,788
Bank fees and financial expenses	6,311
Depreciation and amortisation	903
Grants to external partners	890
Communications	103,333
Professional services	16,502
Logistics and sanitation	451,290
Office expenses	457,002
Travel and transportation	1,255,152
Medical and nutrition	1,920,773
Personnel costs	1,734,175
	In €

### **FUNDING**

	In €
Private restricted income	-
Private and other unrestricted income	5,386,860
Private and other income	5,386,860
International Humanitarian Assistance Department of Foreign Affairs, Trade and Development (DFATD-IHA) - Canada	674,505
Municipalities and regional councils - Switzerland	3,792
Public institutional income	678,297
Funding of field-related costs	6,065,157

In ful	I-time equivalents
Locally hired staff	78
International staff	26
Field positions	104

### MALAWI

### **EXPENSES**

Field related expenses	8,344,233
Indirect supply costs	224,218
Programmes	8,120,015
Others	47,725
Taxes	5,047
Bank fees and financial expenses	7,986
Depreciation and amortisation	-
Grants to external partners	98
Communications	148,527
Professional services	45,135
Logistics and sanitation	364,238
Office expenses	634,360
Travel and transportation	785,518
Medical and nutrition	1,457,967
Personnel costs	4,623,414
	In €

### FUNDING

	In €
Private restricted income	-
Private and other unrestricted income	7,698,900
Private and other income	7,698,900
International Humanitarian Assistance Department of Foreign Affairs, Trade and Development (DFATD-IHA) - Canada	645,333
Public institutional income	645,333
Funding of field-related costs	8,344,233

### **STAFF INFORMATION**

In ful	In full-time equivalents	
Locally hired staff	407	
International staff	38	
Field positions	445	

## MALAYSIA

### **EXPENSES**

Field related expenses	2,381,992
Indirect supply costs	16
Programmes	2,381,976
Others	11,639
Taxes	41,524
Bank fees and financial expenses	-1,608
Depreciation and amortisation	4,117
Grants to external partners	2,730
Communications	20,734
Professional services	87,243
Logistics and sanitation	89,386
Office expenses	124,938
Travel and transportation	59,796
Medical and nutrition	728,347
Personnel costs	1,213,130
	In €

### FUNDING

	In €
Private restricted income	-
Private and other unrestricted income	2,381,992
Private and other income	2,381,992
Public institutional income	-
Funding of field-related costs	2,381,992

	In full-time equivalents
Locally hired staff	62
International staff	5
Field positions	67

## MALI

### **EXPENSES**

Field related expenses	30,569,721
Indirect supply costs	893,837
Programmes	29,675,884
Others	589,600
Taxes	38,136
Bank fees and financial expenses	42,065
Depreciation and amortisation	3,998
Grants to external partners	264
Communications	672,974
Professional services	74,573
Logistics and sanitation	1,686,217
Office expenses	2,559,686
Travel and transportation	3,238,980
Medical and nutrition	6,183,813
Personnel costs	14,585,578
	ln €

### FUNDING

	In €
Private restricted income	-
Private and other unrestricted income	30,569,721
Private and other income	30, 569, 721
Public institutional income	-
Funding of field-related costs	30,569,721

### **STAFF INFORMATION**

	In full-time equivalents
Locally hired staff	1,219
International staff	102
Field positions	1,321

## **MEXICO**

### **EXPENSES**

Field related expenses	7,792,934
Indirect supply costs	1,615
Programmes	7,791,319
Others	4,227
Taxes	46,078
Bank fees and financial expenses	2,222
Depreciation and amortisation	3,098
Grants to external partners	2,793
Communications	121,213
Professional services	59,789
Logistics and sanitation	255,417
Office expenses	1,021,359
Travel and transportation	761,660
Medical and nutrition	813,347
Personnel costs	4,700,116
	ln €

### FUNDING

	ln €
Private restricted income	-
Private and other unrestricted income	7,792,934
Private and other income	7,792,934
Public institutional income	-
Funding of field-related costs	7,792,934

In ful	I-time equivalents
Locally hired staff	162
International staff	37
Field positions	199

## MOZAMBIQUE

### **EXPENSES**

Field related expenses	18,946,468
Indirect supply costs	435,595
Programmes	18,510,873
Others	274,941
Taxes	12,910
Bank fees and financial expenses	8,772
Depreciation and amortisation	8,367
Grants to external partners	5,091
Communications	405,534
Professional services	115,207
Logistics and sanitation	2,475,195
Office expenses	1,793,240
Travel and transportation	3,147,418
Medical and nutrition	2,536,878
Personnel costs	7,727,320
	ln €

### FUNDING

	ln €
Private restricted income	-
Private and other unrestricted income	18,162,160
Private and other income	18,162,160
Swiss Agency for Development and Cooperation Department (DDC)	591,964
International Humanitarian Assistance Department of Foreign Affairs, Trade and Development (DFATD-IHA) - Canada	192,344
Public institutional income	784,308
Funding of field-related costs	18,946,468

### **STAFF INFORMATION**

	In full-time equivalents
Locally hired staff	589
International staff	66
Field positions	655

## MYANMAR

### **EXPENSES**

Field related expenses	15,877,743
Indirect supply costs	113,675
Programmes	15,764,068
Others	158,624
Taxes	4,782
Bank fees and financial expenses	75,604
Depreciation and amortisation	31,057
Grants to external partners	84,877
Communications	512,322
Professional services	207,951
Logistics and sanitation	772,935
Office expenses	1,168,181
Travel and transportation	1,306,378
Medical and nutrition	4,848,117
Personnel costs	6,593,243
	In €

### FUNDING

Funding of field-related costs	15,877,743
Public institutional income	1,017,192
The Global Fund to Fight AIDS, Tuberculosis and Malaria (GFATM)	1,017,192
Private and other income	14,860,550
Private and other unrestricted income	14,860,550
Private restricted income	-
	ln €

	In full-time equivalents
Locally hired staff	1,136
International staff	29
Field positions	1,165

## NIGER

### **EXPENSES**

Field related expenses	34,989,578
Indirect supply costs	1,134,927
Programmes	33,854,651
Others	40,892
Taxes	75,648
Bank fees and financial expenses	19,444
Depreciation and amortisation	15,078
Grants to external partners	591,675
Communications	821,305
Professional services	164,502
Logistics and sanitation	2,022,161
Office expenses	2,605,843
Travel and transportation	4,009,985
Medical and nutrition	8,295,221
Personnel costs	15,192,897
	In €

### FUNDING

	ln €
Private restricted income	-
Private and other unrestricted income	34,979,714
Private and other income	34,979,714
Governments - Others - France	8,939
Municipalities and regional councils - Switzerland	925
Public institutional income	9,864
Funding of field-related costs	34,989,578

### **STAFF INFORMATION**

In ful	I-time equivalents
Locally hired staff	1,381
International staff	104
Field positions	1,485

## NIGERIA

### **EXPENSES**

Field related expenses	53,858,533
Indirect supply costs	1,181,262
Programmes	52,677,271
Others	576,342
Taxes	21,606
Bank fees and financial expenses	33,996
Depreciation and amortisation	33,425
Grants to external partners	1,226
Communications	1,111,470
Professional services	265,848
Logistics and sanitation	4,883,558
Office expenses	3,295,437
Travel and transportation	5,893,509
Medical and nutrition	9,310,164
Personnel costs	27,253,143
	In €

### **FUNDING**

	ln €
Private restricted income	-
Private and other unrestricted income	53,858,533
Private and other income	53,858,533
Public institutional income	-
Funding of field-related costs	53,858,533

	In full-time equivalents
Locally hired staff	2,113
International staff	173
Field positions	2,286

## PAKISTAN

### **EXPENSES**

Field related expenses	14,474,521
Indirect supply costs	196,119
Programmes	14,278,402
Others	239,759
Taxes	15,128
Bank fees and financial expenses	2,176
Depreciation and amortisation	21,918
Grants to external partners	-
Communications	223,240
Professional services	57,639
Logistics and sanitation	582,880
Office expenses	1,198,345
Travel and transportation	1,144,169
Medical and nutrition	2,482,784
Personnel costs	8,310,364
	ln €

### FUNDING

	In €
Private restricted income	-
Private and other unrestricted income	14,474,521
Private and other income	14,474,521
Public institutional income	-
Funding of field-related costs	14,474,521

### **STAFF INFORMATION**

	In full-time equivalents
Locally hired staff	1,112
International staff	41
Field positions	1,153

## PALESTINE

### **EXPENSES**

Field related expenses	21,105,073
Indirect supply costs	208,926
Programmes	20,896,147
Others	292,967
Taxes	52,494
Bank fees and financial expenses	17,192
Depreciation and amortisation	2,665
Grants to external partners	18
Communications	278,040
Professional services	151,020
Logistics and sanitation	494,086
Office expenses	1,824,773
Travel and transportation	1,282,713
Medical and nutrition	4,275,796
Personnel costs	12,224,382
	In €

### **FUNDING**

	In €
Private restricted income	-
Private and other unrestricted income	21,105,073
Private and other income	21,105,073
Public institutional income	-
Funding of field-related costs	21,105,073

	In full-time equivalents
Locally hired staff	334
International staff	58
Field positions	392

## **PAPUA NEW GUINEA**

### **EXPENSES**

	In €
Personnel costs	1,807,790
Medical and nutrition	564,162
Travel and transportation	400,580
Office expenses	619,453
Logistics and sanitation	112,760
Professional services	16,899
Communications	92,650
Grants to external partners	-
Depreciation and amortisation	-
Bank fees and financial expenses	3,948
Taxes	159,366
Others	165,210
Programmes	3,942,818
Indirect supply costs	92,440
Field related expenses	4,035,258

### FUNDING

	ln €
Private restricted income	-
Private and other unrestricted income	4,035,258
Private and other income	4,035,258
Public institutional income	-
Funding of field-related costs	4,035,258

### **STAFF INFORMATION**

	In full-time equivalents
Locally hired staff	107
International staff	19
Field positions	126

### PERU

### **EXPENSES**

	ln €
Personnel costs	1,308,133
Medical and nutrition	682,800
Travel and transportation	317,718
Office expenses	193,559
Logistics and sanitation	59,542
Professional services	16,240
Communications	43,373
Grants to external partners	20
Depreciation and amortisation	-
Bank fees and financial expenses	151,007
Taxes	59,988
Others	1,683
Programmes	2,834,063
Indirect supply costs	58,964
Field related expenses	2,893,027

### FUNDING

	ln €
Private restricted income	-
Private and other unrestricted income	1,921,403
Private and other income	1,921,403
International Humanitarian Assistance Department of Foreign Affairs, Trade and Development (DFATD-IHA) - Canada	971,624
Public institutional income	971,624
Funding of field-related costs	2,893,027

	In full-time equivalents
Locally hired staff	-
International staff	13
Field positions	13

### **PHILIPPINES**

### **EXPENSES**

Field related expenses	2,150,533
Indirect supply costs	3,363
Programmes	2,147,170
Others	2,467
Taxes	1,987
Bank fees and financial expenses	759
Depreciation and amortisation	-
Grants to external partners	71,568
Communications	42,114
Professional services	11,395
Logistics and sanitation	11,491
Office expenses	262,812
Travel and transportation	155,212
Medical and nutrition	368,874
Personnel costs	1,218,491
	In €

### FUNDING

	ln €
Private restricted income	-
Private and other unrestricted income	2,150,533
Private and other income	2,150,533
Public institutional income	-
Funding of field-related costs	2,150,533

### **STAFF INFORMATION**

In ful	I-time equivalents
Locally hired staff	61
International staff	9
Field positions	70

## RUSSIA

### **EXPENSES**

Field related expenses	1,822,547
Indirect supply costs	43,482
Programmes	1,779,065
Others	16,965
Taxes	-
Bank fees and financial expenses	3,667
Depreciation and amortisation	4,117
Grants to external partners	78,831
Communications	31,496
Professional services	39,978
Logistics and sanitation	77,388
Office expenses	79,817
Travel and transportation	57,272
Medical and nutrition	582,671
Personnel costs	806,863
	In €

### FUNDING

Funding of field-related costs	1,822,547
Public institutional income	-
Private and other income	1,822,547
Private and other unrestricted income	1,822,547
Private restricted income	-
	In €

	In full-time equivalents	
Locally hired staff	22	
International staff	6	
Field positions	28	

### SEARCH AND RESCUE OPERATIONS

#### **EXPENSES**

Field related expenses	6,638,910
Indirect supply costs	14,250
Programmes	6,624,660
Others	53,614
Taxes	6,410
Bank fees and financial expenses	345
Depreciation and amortisation	4,117
Grants to external partners	-
Communications	80,682
Professional services	2,912,537
Logistics and sanitation	702,411
Office expenses	235,833
Travel and transportation	1,286,659
Medical and nutrition	372,421
Personnel costs	969,631

### **FUNDING**

	ln €
Private restricted income	-
Private and other unrestricted income	6,638,910
Private and other income	6,638,910
Public institutional income	-
Funding of field-related costs	6,638,910

### **STAFF INFORMATION**

In ful	I-time equivalents
Locally hired staff	-
International staff	17
Field positions	17

## **SIERRA LEONE**

### **EXPENSES**

Field related expenses	21,347,350
Indirect supply costs	745,575
Programmes	20,601,775
Others	463,037
Taxes	26,127
Bank fees and financial expenses	28,911
Depreciation and amortisation	339,592
Grants to external partners	2,761
Communications	556,426
Professional services	49,631
Logistics and sanitation	1,696,161
Office expenses	1,438,650
Travel and transportation	2,671,942
Medical and nutrition	3,505,789
Personnel costs	9,822,748
	In €

### **FUNDING**

	ln €
Private restricted income	-
Private and other unrestricted income	21,347,350
Private and other income	21,347,350
Public institutional income	-
Funding of field-related costs	21,347,350

In ful	I-time equivalents
Locally hired staff	1,213
International staff	117
Field positions	1,330

### SOMALIA AND SOMALILAND

#### **EXPENSES**

eld related expenses	17,622,723
direct supply costs	202,028
rogrammes	17,420,696
thers	74,847
ixes	6,381
ank fees and financial expenses	141,341
epreciation and amortisation	14,711
rants to external partners	802,999
ommunications	207,477
ofessional services	62,881
ogistics and sanitation	803,053
ffice expenses	1,088,640
avel and transportation	2,530,902
edical and nutrition	7,587,094
ersonnel costs	4,100,370
ersonnel costs	4,100,

#### FUNDING

	ln €
Private restricted income	-
Private and other unrestricted income	17,622,723
Private and other income	17,622,723
Public institutional income	-
Funding of field-related costs	17,622,723

### **STAFF INFORMATION**

In fu	ll-time equivalents
Locally hired staff	75
International staff	47
Field positions	122

## **SOUTH AFRICA**

### **EXPENSES**

	In €
Personnel costs	6,137,864
Medical and nutrition	562,993
Travel and transportation	317,130
Office expenses	463,057
Logistics and sanitation	33,532
Professional services	191,039
Communications	130,861
Grants to external partners	1,800,316
Depreciation and amortisation	3,998
Bank fees and financial expenses	4,081
Taxes	2,848
Others	271,207
Programmes	9,918,926
Indirect supply costs	14,096
Field related expenses	9,933,022

### FUNDING

Funding of field-related costs	9,933,022
Public institutional income	439,718
International Drug Purchase Facility (UNITAID)	439,718
Private and other income	9,493,304
Private and other unrestricted income	9,493,304
Private restricted income	-
	In €

	In full-time equivalents
Locally hired staff	165
International staff	5
Field positions	170

## SOUTH SUDAN

### **EXPENSES**

Field related expenses	80,971,445
Indirect supply costs	1,384,683
Programmes	79,586,762
Others	735,698
Taxes	24,599
Bank fees and financial expenses	384,621
Depreciation and amortisation	55,335
Grants to external partners	14,246
Communications	2,015,069
Professional services	393,467
Logistics and sanitation	5,131,593
Office expenses	6,635,737
Travel and transportation	11,571,869
Medical and nutrition	8,557,434
Personnel costs	44,067,094
	ln €

### FUNDING

	In €
Private restricted income	-
Private and other unrestricted income	76,661,383
Private and other income	76,661,383
Swiss Agency for Development and Cooperation (DDC)	1,063,686
International Humanitarian Assistance Department of Foreign Affairs, Trade and Development (DFATD-IHA) - Canada	3,187,180
Municipalities and regional councils - Switzerland	59,196
Public institutional income	4,310,062
Funding of field-related costs	80,971,445

### **STAFF INFORMATION**

	In full-time equivalents
Locally hired staff	2,695
International staff	258
Field positions	2,953

### SUDAN

### **EXPENSES**

Field related expenses	40,746,128
Indirect supply costs	1,105,889
Programmes	39,640,240
Others	189,896
Taxes	9,867
Bank fees and financial expenses	13,560
Depreciation and amortisation	38,727
Grants to external partners	57,501
Communications	707,663
Professional services	523,635
Logistics and sanitation	5,204,820
Office expenses	2,907,771
Travel and transportation	5,785,648
Medical and nutrition	5,063,668
Personnel costs	19,137,482
	In €

### FUNDING

Funding of field-related costs	40,746,128
Public institutional income	249,735
Municipalities and regional councils - Switzerland	249,735
Private and other income	40,496,393
Private and other unrestricted income	40,496,393
Private restricted income	-
	In €

	In full-time equivalents
Locally hired staff	1,113
International staff	138
Field positions	1,251

## **SYRIA**

### **EXPENSES**

Field related expenses	33,413,723
Indirect supply costs	947,559
Programmes	32,466,164
Others	402,484
Taxes	639
Bank fees and financial expenses	555,758
Depreciation and amortisation	30,033
Grants to external partners	1,109,856
Communications	332,888
Professional services	45,325
Logistics and sanitation	3,475,209
Office expenses	1,152,501
Travel and transportation	2,300,884
Medical and nutrition	11,869,834
Personnel costs	11,190,753
	In €

### FUNDING

	ln €
Private restricted income	-
Private and other unrestricted income	33,413,723
Private and other income	33,413,723
Public institutional income	-
Funding of field-related costs	33,413,723

### **STAFF INFORMATION**

In ful	I-time equivalents
Locally hired staff	480
International staff	69
Field positions	548

## TAJIKISTAN

### **EXPENSES**

Field related expenses	2,528,552
Indirect supply costs	-
Programmes	2,528,552
Others	20,286
Taxes	167
Bank fees and financial expenses	4,727
Depreciation and amortisation	8,234
Grants to external partners	-
Communications	39,498
Professional services	5,276
Logistics and sanitation	125,709
Office expenses	212,457
Travel and transportation	303,745
Medical and nutrition	521,343
Personnel costs	1,287,110
	In €

### FUNDING

	ln €
Private restricted income	-
Private and other unrestricted income	2,528,552
Private and other income	2,528,552
Public institutional income	-
Funding of field-related costs	2,528,552

	In full-time equivalents
Locally hired staff	83
International staff	14
Field positions	97

## TANZANIA

### **EXPENSES**

Logistics and sanitation	127,245
Professional services	56,520
Communications	80,630
Grants to external partners	6,123
Depreciation and amortisation	6,791
Bank fees and financial expenses	2,284
Taxes	197,136
Others	-72,167
Programmes	6,701,239
Indirect supply costs	125,519
Field related expenses	6,826,758

### FUNDING

Funding of field-related costs	6,826,758
Public institutional income	462,472
Swiss Agency for Development and Cooperation Department (DDC)	462,472
Private and other income	6,364,286
Private and other unrestricted income	6,364,286
Private restricted income	-
	In €

### **STAFF INFORMATION**

In f	ull-time equivalents
Locally hired staff	223
International staff	10
Field positions	233

## THAILAND

### **EXPENSES**

Field related expenses	1,528,985
Indirect supply costs	-
Programmes	1,528,985
Others	128
Taxes	82,594
Bank fees and financial expenses	1,013
Depreciation and amortisation	-
Grants to external partners	42,243
Communications	36,613
Professional services	79,888
Logistics and sanitation	76,660
Office expenses	124,516
Travel and transportation	108,445
Medical and nutrition	39,769
Personnel costs	937,116
	In €

### **FUNDING**

	ln €
Private restricted income	-
Private and other unrestricted income	1,528,985
Private and other income	1,528,985
Public institutional income	-
Funding of field-related costs	1,528,985

	In full-time equivalents
Locally hired staff	37
International staff	2
Field positions	38

### TURKEY

### **EXPENSES**

	In €
Personnel costs	606,227
Medical and nutrition	33,086
Travel and transportation	9,486
Office expenses	71,979
Logistics and sanitation	34,977
Professional services	77,333
Communications	17,343
Grants to external partners	-
Depreciation and amortisation	-
Bank fees and financial expenses	435
Taxes	304
Others	-3
Programmes	851,167
Indirect supply costs	-
Field related expenses	851,167

### FUNDING

	In €
Private restricted income	-
Private and other unrestricted income	851,167
Private and other income	851,167
Public institutional income	-
Funding of field-related costs	851,167

### **STAFF INFORMATION**

	In full-time equivalents
Locally hired staff	23
International staff	2
Field positions	25

## UGANDA

### **EXPENSES**

Field related expenses	5,926,378
Indirect supply costs	117,785
Programmes	5,808,593
Others	65,214
Taxes	7,211
Bank fees and financial expenses	11,174
Depreciation and amortisation	-
Grants to external partners	66
Communications	156,178
Professional services	76,580
Logistics and sanitation	229,758
Office expenses	642,987
Travel and transportation	527,720
Medical and nutrition	870,351
Personnel costs	3,221,355
	ln €

### FUNDING

	In €
Private restricted income	-
Private and other unrestricted income	5,315,739
Private and other income	5,315,739
Governments - Others - France	115,628
Swiss Agency for Development and Cooperation (DDC)	277,483
International Humanitarian Assistance Department of Foreign Affairs, Trade and Development (DFATD-IHA) - Canada	217,528
Public institutional income	610,639
Funding of field-related costs	5,926,378

	In full-time equivalents
Locally hired staff	378
International staff	25
Field positions	403

## UKRAINE

### **EXPENSES**

Field related expenses	6,249,129
Indirect supply costs	53,943
Programmes	6,195,185
Others	98,718
Taxes	69,677
Bank fees and financial expenses	10,855
Depreciation and amortisation	4,122
Grants to external partners	2,516
Communications	172,478
Professional services	115,782
Logistics and sanitation	280,968
Office expenses	602,703
Travel and transportation	400,551
Medical and nutrition	615,923
Personnel costs	3,820,894
	ln €

### FUNDING

	In €
Private restricted income	-
Private and other unrestricted income	6,249,129
Private and other income	6,249,129
Public institutional income	-
Funding of field-related costs	6,249,129

### **STAFF INFORMATION**

In ful	In full-time equivalents	
Locally hired staff	146	
International staff	33	
Field positions	179	

## UZBEKISTAN

### **EXPENSES**

Field related expenses	7,075,643
Indirect supply costs	78,266
Programmes	6,997,377
Others	60,153
Taxes	714
Bank fees and financial expenses	3,883
Depreciation and amortisation	20,586
Grants to external partners	
Communications	82,674
Professional services	40,566
Logistics and sanitation	193,958
Office expenses	230,553
Travel and transportation	609,979
Medical and nutrition	1,950,137
Personnel costs	3,804,174
	In €

### FUNDING

	ln €
Private restricted income	-
Private and other unrestricted income	7,075,643
Private and other income	7,075,643
Public institutional income	-
Funding of field-related costs	7,075,643

In ful	In full-time equivalents	
Locally hired staff	268	
International staff	28	
Field positions	296	

### VENEZUELA

### **EXPENSES**

Field related expenses	21,734,779
Indirect supply costs	884,584
Programmes	20,850,195
Others	1,753,785
Taxes	81,394
Bank fees and financial expenses	88,182
Depreciation and amortisation	15,029
Grants to external partners	1,670
Communications	426,786
Professional services	400,136
Logistics and sanitation	1,550,415
Office expenses	2,974,849
Travel and transportation	3,229,828
Medical and nutrition	5,333,261
Personnel costs	8,502,430
	In €

### FUNDING

	In €
Private restricted income	-
Private and other unrestricted income	21,734,779
Private and other income	21,734,779
Public institutional income	-
Funding of field-related costs	21,734,779

### **STAFF INFORMATION**

In ful	In full-time equivalents	
Locally hired staff	506	
International staff	60	
Field positions	565	

### YEMEN

### **EXPENSES**

Field related expenses	91,533,361
Indirect supply costs	1,973,187
Programmes	89,560,174
Others	899,498
Taxes	13,815
Bank fees and financial expenses	8,010
Depreciation and amortisation	48,195
Grants to external partners	91,240
Communications	991,180
Professional services	500,897
Logistics and sanitation	3,518,412
Office expenses	3,288,518
Travel and transportation	9,614,727
Medical and nutrition	24,310,110
Personnel costs	46,275,570
	In €

### FUNDING

Funding of field-related costs	91,533,361
Public institutional income	244,269
Municipalities and regional councils - Switzerland	244,269
Private and other income	91,289,092
Private and other unrestricted income	91,289,092
Private restricted income	-
	In €

In fu	III-time equivalents
Locally hired staff	2,703
International staff	176
Field positions	2,879

In E

### ZIMBABWE

### **EXPENSES**

	In €
Personnel costs	2,972,260
Medical and nutrition	452,544
Travel and transportation	345,332
Office expenses	399,018
Logistics and sanitation	310,923
Professional services	88,503
Communications	93,123
Grants to external partners	6
Depreciation and amortisation	2,665
Bank fees and financial expenses	13,340
Taxes	16,382
Others	77,211
Programmes	4,771,307
Indirect supply costs	103,244
Field related expenses	4,874,551

### **FUNDING**

Funding of field-related costs	4,874,551
Public institutional income	387,985
International Humanitarian Assistance Department of Foreign Affairs, Trade and Development (DFATD-IHA) - Canada	387,985
Private and other income	4,486,566
Private and other unrestricted income	4,486,566
Private restricted income	-
	In €

### **STAFF INFORMATION**

Field positions	117	
International staff	10	
Locally hired staff	107	
	In full-time equivalents	

### OTHER COUNTRIES/ REGIONS AND TRANSVERSAL ACTIVITIES\*

### **EXPENSES**

Field related expenses	22,241,949
Indirect supply costs	662,854
Programmes	21,579,095
Others	-539
Taxes	97,915
Bank fees and financial expenses	32,844
Depreciation and amortisation	795,584
Grants to external partners	3,439,999
Communications	611,267
Professional services	2,435,422
Logistics and sanitation	110,578
Office expenses	1,366,126
Travel and transportation	2,251,828
Medical and nutrition	772,016
Personnel costs	9,666,054
	In €

### **FUNDING**

	In €
Private restricted income	-
Private and other unrestricted income	20,513,986
Private and other income	20,513,986
International Humanitarian Assistance Department of Foreign Affairs, Trade and Development (DFATD-IHA) - Canada	139,629
Municipalities and regional councils - Switzerland	74,906
International Drug Purchase Facility (UNITAID)	1,513,429
Public institutional income	1,727,963
Funding of field-related costs	22,241,949

#### **STAFF INFORMATION**

Field positions	35
International staff	16
Locally hired staff	18
	In full-time equivalents

\* Transversal activities are activities covering more than one country not accounted for in individual country programmes.

# **ABOUT THIS REPORT**

#### Editors

Marisol Gajardo, Senior International Finance Officer, with Joyris Keya, International Finance Officer, Sara Izquierdo, MSF International Accountant, Gabriel Lebailly, International Financial Information Systems Manager, and Arnaud Levéry, International Finance Coordinator

Editorial support Joanna Keenan, International Content and Publications Manager

Graphic design and artwork ACW, London, UK www.acw.uk.com

Médecins Sans Frontières (MSF) is an international, independent, medical humanitarian organisation that delivers emergency aid to people affected by armed conflict, epidemics, exclusion from healthcare and natural disasters. MSF offers assistance to people based on need and irrespective of race, religion, gender or political affiliation.

#### **MSF** International

78 Rue de Lausanne, Case Postale 1016, CH-1211, Geneva 1, Switzerland Tel: +41 (0)22 849 84 84, Fax: +41 (0)22 849 84 04, www.msf.org